









# HOMES FOR ALL

A Plan for Montgomery County, PA

March 2021

# Table of Contents

Welcome Letter
Acknowledgementsviii
Homes for All Mission and Objectivesix Objectives –ix
Homes for All Overview and Process
Municipalities Need Homes for All
Regulatory Barriers
Strategies to Reduce Regulatory Barriers
Health and Human Service Providers Need Homes for All
Employers Need Homes for All
Conclusion & Recommendations
Appendix A:  Detailed Recommendations for Integration of Homes for All within the Your Way Home Public-Private Partnership
Appendix B:  Montgomery County Affordable Housing Strategic Plan  Steering Committee Meeting Agenda 05.04.18
Appendix C:  Commerce Presentation - 05-04-2018
Appendix D:  MontCo AHSP Steering Committee Meeting 05.04.18
Appendix E:  Montgomery County Affordable Housing Strategic Plan  Advisory Board Meeting Agenda 08.15.18

Appendix F: Advisory Board Meeting 2 Final 08.15.18
Appendix G: Montgomery County Affordable Housing Strategic Plan Staff Advisory Board Meeting Agenda 12.04.18
Appendix H:  MontCo Affordable Housing Advisory  Board Presentation - 12-04-2018
Appendix I: May 24 2019 Agenda
Appendix J:  Montgomery County Homes for All  Research Findings May 24 2019
Appendix K:  Montgomery County Affordable Housing Strategic Plan  Staff Advisory Board Meeting Agenda 12.04.19
Appendix L:  Montgomery County Homes For All Planning  Project Update 2019 12.03.19
Appendix M: Additional Resources

vi

## Welcome Letter

The concept of "affordable housing" is all too often treated as an untouchable, insurmountable issue that comes with perceptions that are detrimental to action and innovation. Housing that is affordable should not be an unreachable aspiration. It should be understood as foundational to ensuring the health, wellness, and vitality of every community along with being an absolute to provide the opportunity for the educational, civic, and economic empowerment of every individual. Simply put, where we live impacts how we live.

Beginning in 2018, colleagues from three Montgomery County government departments came together with a goal in mind—a housing affordability plan for Montgomery County. Over the course of two years, we gathered data, read and researched, and listened to experts. Through our learning and as the world around us changed one thing became very clear: one document was not going to be enough to make the type of impactful change that our communities, our residents, and our economy need for the future. This document, once envisioned as a static report full of goals to build so many affordable housing units and provide so much in funding, has been reimagined as the launch pad from which our county can institutionalize a sustained set of activities to make housing affordability the centerpiece of life for all current and future Montgomery County residents.

The moment for this is now. Over the past several years, our research has found that across America states, counties, cities, and communities are looking at all means of innovation to address housing affordability. The impacts of the COVID-19 global pandemic and the recognition of the need for greater social justice in our nation have amplified the urgency to address housing affordability head on as we build a better future. Housing is a cornerstone of the social determinants of health, and housing costs can impact job mobility, post-secondary educational attainment, and so many of the daily facets of life that can be onerous when the costs, stability, or quality of housing is not the very best for everyone in every community.

We can be bold, we can be dynamic, and we can use this as the starting point toward the journey of being recognized as a national leader in housing affordability leadership, innovation, and achievement.

Respectfully,

David Zellers, Jr. Chair, Homes for All

Director, Montgomery County Commerce Department

# Acknowledgements

#### Thanks and appreciation to Montgomery County leadership for the opportunity to work on this initiative:

Dr. Valerie Arkoosh, Chair, Montgomery County Board of Commissioners

Ken Lawrence, Jr., Vice Chair, Montgomery County Board of Commissioners

Joe Gale, Commissioner, Montgomery County Board of Commissioners

Lee Soltysiak, Chief Operating Officer, Montgomery County

Barbara O'Malley, Deputy Chief Operating Officer, Montgomery County

#### With much thanks to the Homes for All Advisory Board for their time, expertise, and contributions:

David Zellers, Jr., Montgomery County Commerce Department, Chair

Bill Brown, Advanced Living Communities

Pastor Ed Crenshaw, Victory Church

Rochelle Culbreath, SEPTA

Mark Deitcher, Mission First Housing Group

Scott France, Montgomery County Planning Commission, Vice-Chair

Rob Henry, Greater Valley Forge Transportation Management Association

Joel Johnson, Montgomery County Housing Authority

Crandall Jones, Borough of Norristown

Justin Keller, Municipality of Pottstown

Carissa Koll-Hazelton, Lower Merion Township

Marianne Lynch, (former) Habitat for Humanity Montgomery and Delaware Counties

Judy Memberg, Genesis Housing

Terence McMullen, Montgomery County Office of Housing and Community Development

Eric Naftulin, Federation Housing

David Ohman, Univest

Ouida Simpson, Dwyer Dobbs Healthcare Solutions

Shelly White, Santander Bank

Emma Hertz, (former) Montgomery County Office of Housing & Community Development, Co-Chair

Jody Holton, (former) Montgomery County Planning Commission, Co-Chair

#### Thanks to Montgomery County staff and partners for their passion and work as part of the Homes for All staff/research team:

Jason Alexander, Capacity for Change LLC

Anne Leavitt-Gruberger, Montgomery County Planning Commission

Carolyn Mayinja, Montgomery County Office of Housing and Community Development

Denise Neuschwander, Montgomery County Office of Housing and Community Development

Kathy Packowski, Triad Associates

Gerard Pescatore, Montgomery County Office of Housing and Community Development

Kayleigh Silver, Montgomery County Office of Housing and Community Development

Jade Utz, Montgomery County Commerce Department

Irene Woodward, Triad Associates

# Homes for All Mission and Objectives



At the start of Homes for All in 2018, the then co-chairs (Emma Hertz, Jody Holton, and Dave Zellers), along with a team of Montgomery County staff and an Advisory Committee, codified the mission and objectives for the project that have been instrumental in guiding every step of the journey toward this report and the recommendations herein:

## Objectives -

- ▶ To analyze the current state of housing affordability in Montgomery County.
- ► To predict future housing needs and patterns based on economic, health, and social trends.
- ▶ To identify policy and funding barriers to the creation of affordable housing.
- ▶ To advance housing equity for underserved and marginalized populations.
- ➤ To utilize advocacy, partnership, and funding best practices to increase housing affordability for all residents, regardless of income, geography, or background.

## Mission

To ensure that
everyone who
lives, works,
learns, and invests
in Montgomery
County,
Pennsylvania has
equal opportunity to
live in an affordable
home and a
thriving community.

## Homes for All Overview and Process

Homes for All has been a collaborative effort from the beginning. Starting more than two years ago, Montgomery County's Office of Housing and Community Development partnered with the Montgomery County Planning Commission and the Montgomery County Commerce Department and brought on Capacity for Change, LLC as a consultant to lead us through this multi-purpose project.

The project leaders convened an advisory committee, to gauge the housing issues that affect the county's municipalities, local industries, social service providers, and housing advocates. The advisory committee met five times over these two years to determine what the data on housing and growth was pointing towards and to assess what the county could be doing to help promote the construction of homes for all. Montgomery County's 62 municipalities have communities that range from rural to urban. These municipalities have varying housing needs and for the most part, all make land use and zoning decisions individually. This hinders the county's ability to plan for higher level housing needs.

County staff working on this project, along with Capacity for Change, LLC, reached out to a variety of stakeholders to gather input on this planning process. Municipal officials, local industry leaders, Chamber of Commerce representatives, philanthropic leaders, and social service providers were all surveyed and interviewed to gauge what is needed on a local level.

The research for this report was started in 2018, well before any concerns about COVID-19 and its effect on housing came to the forefront. It's unclear what long-term effects this pandemic will have on the county. Lost jobs and lost income will not aid those looking for a home or those who need to pay their rent. Landlords who are unable to collect rent may have a hard time staying afloat, and housing construction may take a long time to get back to pre-pandemic levels. At the same time, with the nation heading into a recession, lower interest rates may make borrowing for housing construction and purchases a less expensive (and more appealing) undertaking. Providing a range of new housing for the county's residents could aid in the region's recovery.

What COVID-19 has done is laid bare the inequities that people face daily in our current housing market. Most people understand that COVID-19 is highly contagious and affects vulnerable populations—the elderly and those with underlying health conditions—in a disproportionate way. But it also impacts racial and socioeconomic inequalities. It has an outsized impact on the low-wage, essential workers in the hospitality and food service industries that so many of us rely upon in order to stay home and quarantine. And while the entire national economy has been impacted, the lost jobs and wages are most acutely felt by workers with less education and/or fewer means, who are struggling in larger numbers to afford food, housing, and other costs.

There is a clear connection between geography and COVID-19 outbreaks.

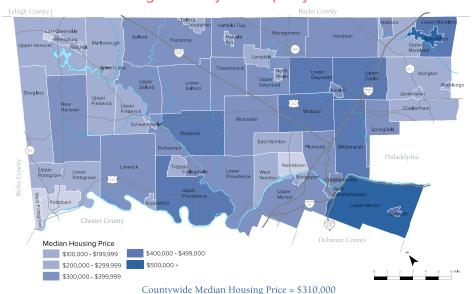
## NATIONAL HOUSING TRENDS

- The affordable housing crisis is getting worse.
- Changing public perceptions about the phrase "affordable housing" requires a strategic communications campaign.
- Housing is a social determinant of health.
- Health system and corporate investments in workforce and affordable housing are growing.
- Advancing social equity is becoming an essential component of affordable housing strategy and practice.
- Formal publicprivate
  partnerships are a
  promising way to raise
  local visibility, funding,
  and public support for
  affordable housing.

That there is a connection between place and health is not new. Where one lives has long been a determinant of health outcomes, but COVID-19 is a stark reminder that housing affordability and accessibility truly matters in this life or death situation.

Even before COVID-19, it was clear that housing was an issue which needed to be addressed on a broad level. The increasing price of housing, especially for new units, outpaces both wages and the rate of inflation. Between 2012 and 2017, the inflation rate was 4.3 percent. In comparison, the county's median housing sales price increased by 11.8 percent, and the median gross rent climbed 10.6 percent in the same period. In 2019, Montgomery County had a median sales price of \$310,000. In fact, sale prices had been steadily increasing since 2012 and had reached the point where the prices adjusted for inflation exceeded the unadjusted median sale prices since the housing market

#### 2019 Median Housing Prices by Municipality



burst in 2008. Further complicating the process of purchasing a home, the number of days that houses for sale stayed on the market continued to decline—so if a potential homebuyer wasn't in the position to act immediately it made the competition much stiffer.

The geography of the county's affordability is also changing. Once considered more affordable because of their older housing stock, some of the county's boroughs are increasingly out of reach for homebuyers and renters. New infill development, a walkable environment, transit access, and quality school

districts have, in part, fueled a more than \$100,000 increase in the median sale price in Narberth, Conshohocken, West Conshohocken, Trappe, and Ambler from 2003–2017. Places with similar qualities, such as Abington, Hatboro, Lansdale, and Jenkintown, seem likely to follow.

An increasing number of seniors cannot afford to age in place. With current economic conditions, older homeowners may have lost value in their homes, making it harder to sell a home to move into a more appropriate living situation.

Generational changes could lead to market uncertainty. It wasn't long ago that people "settled down" by buying homes in suburban locations as their families grew and needs changed. Now older, these homeowners are downsizing or moving into other living situations by choice or necessity. Younger homebuyers are challenged to afford larger homes and prefer to live closer to jobs and in walkable neighborhoods. This mismatch leads to older sellers with a lack of interested buyers and younger residents facing a small supply of homes they like. This may result in decreased equity for the aging sellers looking to cash out and higher home prices that are out of reach for young homebuyers.

The county's demographics—and household composition—are shifting. A married couple with two children and a handful of pets is just as likely to be looking for a home as a single parent, a multigenerational household, or a small group of friends who are embarking on their adult lives. This is part of the reason why household sizes are growing but the number of households with children under the age of 18 are declining as a percent of all households. People live together for a variety of valid reasons, but nontraditional households may not be best served by a traditional single-family home.

More people pay a larger share of their income for housing, a trend that is growing and is not necessarily sustainable. Generally, housing is considered "affordable" if the occupants pay no more than 30 percent of their income for the dwelling. The number of county residents who pay more than 30 percent of their income for housing is growing. For those with limited incomes, this leaves little money for life's other necessities. The problem is more severe in rental units, where low- to moderate-income renters pay an even larger share of their income for housing. As of the 2000 Census, 33 percent of renter households paid 30 percent or greater of their income for housing costs. But according to the 2012–2016 American Community Survey, the percentage of renters paying more than 30 percent had gone up to 48.4 percent.

Nearly 50% of renters are rent burdened, paying over 30% of their monthly income on housing costs, often at the expense of their health.

Percent of Households Paying More than 30% of Monthly Income Toward Housing Costs				
Household Income	Owner-Occupied Households	Renter-Occupied Households		
Less than \$20,000	93.1%	90.6%		
\$20,000 - \$34,999	69.4%	86.3%		
\$35,000 - \$49,999	49.5%	58.0%		
\$50,000 - \$74,999	39.9%	27.6%		
\$75,000 or more	9.7%	4.4%		

Source: U.S. Census

Montgomery County has much affluence, though pockets of poverty exist throughout. There are certainly parts of Montgomery County where large concentrations of poverty create many challenges for municipal leadership. Of equal concern are the pockets of poverty that are found in places one wouldn't expect them. The economic impacts of COVID-19 will surely exacerbate this. These neighborhoods may be even more impacted by a lack of affordable home choices and related services if municipalities aim to provide equitable opportunities for all residents.

Vulnerable residents, including low-income families with children, recent immigrants, and people with disabilities, are often on the brink of eviction and face the threat of homelessness. For those youngest residents, housing instability negatively impacts the academic performance of K-12 and college students, affecting their future career opportunities.

Largest Increases in Median Housing Price				
Municipality	Median Price in 2019	Change in Sale Price 2003–2019	Percent Change in Sale Price 2003–2019	
Lower Merion	\$602,500	\$240,500	40%	
Whitemarsh	\$450,000	\$175,000	39%	
Narberth	\$485,000	\$225,000	46%	
Conshohocken	\$323,500	\$148,500	46%	
Upper Providence	\$403,000	\$166,080	41%	
West Conshohocken	\$375,000	\$149,809	40%	
Marlborough	\$298,800	\$105,800	35%	
Bridgeport	\$244,950	\$124,950	51%	
Lower Gwynedd	\$483,000	\$120,300	25%	
Lower Salford	\$362,500	\$132,500	37%	
Towamencin	\$314,000	\$144,050	46%	
Ambler	\$300,000	\$120,000	40%	
Franconia	\$340,000	\$127,500	38%	

This affects more than just our lowest income residents. Businesses looking to recruit new workers or keep existing employees want nearby homes that appeal to all types of employees. Business owners have indicated they feel they lost out on employees who couldn't find the right type of home, or if the prospective employee could find the right home, it was too far from the job. People want to live close to their extended family—and plenty of people have said that their children and grandchildren can't afford to live nearby. Young adults with limited finances may have no choice but to live too nearby because they can't afford to move out of their parents' homes while trying to get a professional foothold in Montgomery County. Some municipal officials have mentioned that emergency services personnel aren't always able to live near or in higher cost housing markets—a distinct disadvantage for the firehouses or ambulance squads that service the county no matter what the real estate climate might be.

Racial and socioeconomic inequities are a factor too. Restrictive covenants and redlining may be a thing of the past, but segregated neighborhoods still have a similar effect on where people live. These policies of the past affect today's county residents—the wealth they've accrued by investing in their homes and the ability to be productive members of their various communities. A recent article in *The New York Times* points out the tendency for African Americans to get lower appraisal values for their homes, despite having homes in neighborhoods with rising home values. Housing policies have real, long lasting consequences whether intentional or not.

We would like anyone who wants to live in the county to be able to do so—the young person just starting out, the grandparent looking to retire, the emerging professional, the growing family. When communities have homes available at all price points, households have a fair chance at finding homes that are suitable for their needs.

# Municipalities Need Homes for All



There is no one-size-fits-all solution to solving this issue at a local level. The county has a legal mandate to affirmatively further fair housing opportunities, as outlined in its recent analysis completed to comply with the federal Fair Housing Act. In the county's 2020–2024 Analysis of Impediments to Fair Housing Choice, below were the top impediments to fair housing:

- An inadequate supply of affordable housing throughout the county resulting in a need to increase opportunities for all county residents to have access to safe, decent, and permanent affordable owner-occupied and rental housing.
- 2. Local units of government that participate in the (county's) entitlement grant programs may not unequivocally understand their responsibility to affirmatively further fair housing choice.
- 3. Some of the policy documents used by Montgomery County and the Montgomery County Housing Authority in the administration of housing programs could be improved, from a fair housing perspective.

- 4. Public transit is limited to the county's most developed areas. Residents of rural townships in the northwest region are especially isolated from service, due to the financial infeasibility of extending routes to sparsely developed areas.
- Evidence demonstrates that some discrimination is present in the sale and rental of housing across Montgomery County, especially on the bases of race, disability, and familial status.
- 6. Due to the wide range of affordability levels across county municipalities, housing choice voucher holders are located primarily in older, less expensive communities that are more likely to be impacted areas.
- 7. Mortgage lending data from 2017 suggests that racial minorities are more likely to experience mortgage application denial or high-cost lending than white applicants.

While not all municipalities were a part of this countywide analysis, the end result is similar for the county's 62 municipalities. There is much work to be done, and it will not always be easy. Municipal staff struggle with how to balance the desires of their elected officials (who want to attract more residents, especially families) with what developers and local zoning regulations provide. In speaking with municipal staff during the research for this report, some mentioned that outside investors who come into hot real estate markets make it difficult for locals to find a home to purchase. Some mentioned other related issues—more students qualifying for free or reduced cost lunches at area schools was indicative that local households are having a hard time making ends meet. Municipalities that are largely built out don't have the flexibility to start over from scratch, and targeted approaches (such as accessory dwelling units) don't always match the built character of communities that have run out of space to grow. Regardless, there are tools available to municipalities interested in making changes to address future growth. These are organized here as nonregulatory and regulatory barriers to affordable housing construction.

## **Nonregulatory Barriers**

It's easy to place the blame for a lopsided housing market on developers, mortgage bankers, or people's buying preferences. The truth is that this is a complex issue with complex solutions. Regulatory and procedural barriers are an important place to make changes because any businessperson will tell you that time is money. The more time it takes to have new housing units approved, the more costs will accrue which will be passed along to the purchaser.

#### Strategies to Reduce Nonregulatory Barriers

- 1. Utilize regional-level partnerships. Montgomery County participates in several regional planning efforts. The planning commission oversees four regional planning partnerships that are mostly in the western part of the county. These regional planning commissions can undertake specific plans for part or all of their regions—as allowed for in the *Pennsylvania Municipalities Planning Code*—ultimately planning for cross boundary initiatives such as housing affordability. Planning together for growth, as they already do, is not enough to create and maintain housing options that are affordable to a broad range of residents.
- 2. Expand the county's housing trust fund. Montgomery County's Affordable Housing Trust Fund was established in 1993 to promote the development of affordable housing and is funded by the fees levied by the county's Recorder of Deeds. The county, by state legislation, was (and is) authorized to increase the recording fees on deeds and mortgages "to support and enhance local affordable housing efforts". The fund has goals of rehabilitating the county's current housing stock, expanding rental housing stock, homelessness prevention, and the expansion of rental assistance, homeownership, and rental housing stock. The continual evaluation of the impact of available dollars from the trust, as well as the potential use of these funds by statute relative to the potential for more innovative impactful use of the funds, is a must.
- 3. Explore a county-level land trust. A land trust is an organization that actively works to conserve land. There is no land trust actively working to protect/ hold land that is specifically focused on Montgomery County, although there are several nearby land trusts focused on land conservation and environmental stewardship. While many land trusts work to purchase land for strict conservation purposes, land trusts can and do purchase land for the purposes of housing development. Some land trusts are a hybrid of these two

interconnected purposes and combine sound land use principles with permanently affordable housing units. These are frequently called community land trusts. The county could explore this as a method for housing development in the future.

4. Perform an analysis of local housing needs. The county's planning commission has a professional community planning assistance program that works with municipalities on local planning needs. Municipal staff or elected officials may not know how to change the types of housing being built in their communities. The county's planners can analyze local housing and codes to determine what strategies might best suit a specific municipality.



### **Regulatory Barriers**

Homes are expensive to build, and regulations can and do add to the cost. Regulations can add direct costs by requiring materials or techniques that are more expensive than what a builder would otherwise use to achieve the same result. Other regulations can indirectly affect costs by lengthening the development review and approval process or by limiting the types and amounts of housing that can be built.

## Strategies to Reduce Regulatory Barriers

What can be done to incentivize the construction of more homes for all?

- 1. Advocacy at the state level. Some of the municipal officials that were consulted while writing this report felt that their hands were tied even when they wanted to do more. The state's municipalities planning code lays out what housing types need to be planned for in each municipality, but it says nothing about planning for housing units at different price points. Changes need to be made at the state level to give all municipalities the tools to plan for neighborhoods that appeal to all types of residents, regardless of how much money they can spend on housing.
- 2. Zoning and Subdivision and Land Development Ordinance Techniques. What municipalities can do right now is work with the available tools: municipal ordinances. With control of zoning and subdivision language in the hands of our municipalities, developers contend with 62 sets of local ordinances. This makes development of any kind daunting and makes it nearly impossible to keep development affordably priced. What can a municipality do?

#### a. Be efficient!

- i. Encourage consistent terminology. Each municipality has its own municipal code with its own terms and definitions for anywhere from 10 to 25 distinct zoning districts. This adds time to the process of understanding (and constructing under) local development requirements.
- ii. Keep ordinances and forms updated and easily accessible to the public. Keeping codes current is crucial when it comes to staying on top of development trends (whether they are wanted or not). Additionally, municipal ordinances need to focus on the future and reflect the development that is wanted and needed—not necessarily what has already been built. Municipalities can and should allow for as varied a range of dwelling types as possible and can audit their zoning ordinances to determine if denser housing types are inappropriately or inadvertently excluded from some districts.
- iii. **Expedite the review process.** This can be done under existing Pennsylvania state law. Municipalities can begin their review process

- concurrent with the county's review, which happens within thirty days after a plan is submitted to the county's planning commission.
- iv. Avoid delays in scheduling or rescheduling zoning hearing board meetings. Delays add significant time to the approval process. To reduce delays, municipalities can appoint alternate zoning hearing board members. They can also use a hearing officer, who can conduct hearings and render decisions on behalf of a zoning hearing board, freeing up other members to use more of their time for reviews.
- b. Provide for greater density by regulating for form in areas where growth is expected and encouraged. More density on its own may not be the answer to housing challenges. Controlling for form, the exterior appearance of a building and how it fits in a larger neighborhood may be a way to provide for more opportunities for infill projects and other types of development that allow for density. Density, in its best form, provides for convenience, growth, and opportunities for redevelopment.
- c. Encourage more "missing middle" housing construction. Many municipalities have a broad range of housing types, but what's missing from newer construction is the "missing middle", which is multi-unit denser construction that fills the gap between sprawling single-family homes and denser multifamily development. Missing middle housing types include triplexes, quads, bungalows, or garden apartments (among others). These housing types create a moderate level of density but also allow for the creative design of moderately sized housing units that can be more affordable than what is currently on the market. A broader range of housing types and sizes could benefit many of those seeking homes



and accommodate a broader range of family types, household sizes, and consumer preferences.

d. Allow for accessory dwelling units for more than just relatives or household employees. An accessory dwelling unit is a single dwelling unit housed on the same lot as a primary dwelling unit. Also called a granny flat or a mother-in-law suite, the traditional thinking was that these could be temporary spaces, either attached to the primary dwelling unit or built as a stand-alone space, that housed an aging relative, a family housekeeper, or other household staff. The municipalities in Montgomery County that allow for ADUs regulate them in this manner, if they're allowed at all. But an additional dwelling unit can provide a lot of flexibility and additional density in areas with existing infrastructure and services. Some municipalities have loosened the restrictions on who can live in the ADU—it could be a way for the occupant of the primary dwelling unit to downsize. It could also be a way of generating needed income for the owner of the primary dwelling unit while providing needed housing units in built out parts of the county.

#### e. Revisit dimensional standards.

- i. Allow for narrower streets. Narrow streets are frequently adequate for residential neighborhoods and can be navigated by emergency services or trash trucks. Narrow streets save money because less pavement is used during construction and they require less effort for clearing and grading, stormwater drainage, and regular maintenance. A 24-to-28 foot width is reasonable for most two-way residential streets.
- ii. **Allow for shorter streets.** Denser residential construction typically results in less road length per home. The less roadway built, the more money saved. Shorter streets also require shorter utility and water lines.
- iii. Reduce parking requirements. Not everyone drives. With the rise in popularity of car sharing and ride hailing apps, reducing parking requirements makes sense. Land otherwise used for parking could instead be used for new homes and other amenities. Additionally, the cost of surface parking construction is very high.
- iv. Reduce lot sizes, setbacks, and other lot dimensions. Large minimum lot sizes often result in large single-family homes. Lots can be creatively sized, such as using narrower and deeper lots, to promote a range of housing types. Shorter side setbacks allow for narrow lots and shorter streets. Reduced front setback requirements allow for shorter driveways, smaller front yards, shorter sewer and water lines, less site clearing, and less landscaping. Lot frontages (or the linear feet of roadway per lot) can be easily reduced, especially for single-family detached homes.
- f. **Modify sidewalk requirements.** The county's <u>Walk Montco: Montgomery</u>
  <u>County Walkability Study</u> report recommends sidewalks throughout
  the county's growth areas. Some rural areas may be able to support

residential development with sidewalks on one side of the street, a costsaving mechanism. Communities may allow for the use of alternate materials, such as porous paving.

Other nearby counties face similar challenges. Chester County, in writing its new comprehensive plan, heard over and over that housing affordability was a major issue. The county's response is a new *A+ Homes* initiative to promote that it's possible for homes to not only be affordable but also attractive, adaptable, aging-friendly, and accessible. Philadelphia released its <u>Housing for Equity: An Action Plan for Philadelphia</u> in 2018, which is meant to be a working document to move the city's housing strategy forward in a place where a lot of work has already been done to address housing needs.

## Health and Human Service Providers Need Homes for All

Montgomery County's health and human services safety net has long met the urgent needs of its most vulnerable residents, including seniors, people with disabilities, and people experiencing homelessness. Even an affluent suburban county still has concentrations of poverty and inequality, often based on race, ethnicity, and gender. In light of the COVID-19 pandemic, this safety net has been stretched thin as businesses and nonprofit sector organizations that are nonessential have closed, in some cases temporarily and others permanently. As a result of skyrocketing unemployment and school closures, families are seeking emergency food, rental assistance, and healthcare more than ever. Working and low-income families and individuals are paying a greater percentage of their household income on already costly rents and mortgage payments. Teachers, first responders, nurses, retail staff, and restaurant industry workers are now joining the ranks of the traditional vulnerable populations facing the threat of eviction or choosing between housing, food, and healthcare.

Homes for All research conducted with health and human service sector funders, providers and consumers before the pandemic, has already revealed the impact of high rent burdens on vulnerable populations. The county's Your Way Home homeless crisis response system is premised on the nationally recognized and evidence-based philosophy of "housing first," which demonstrates the need for safe and affordable housing as the foundation for addressing other household challenges related to addiction, mental illness, trauma, chronic health problems, violence, and poverty. The need for "housing first" has not changed because of the pandemic. It has only increased the number of people who may need to rely on it.

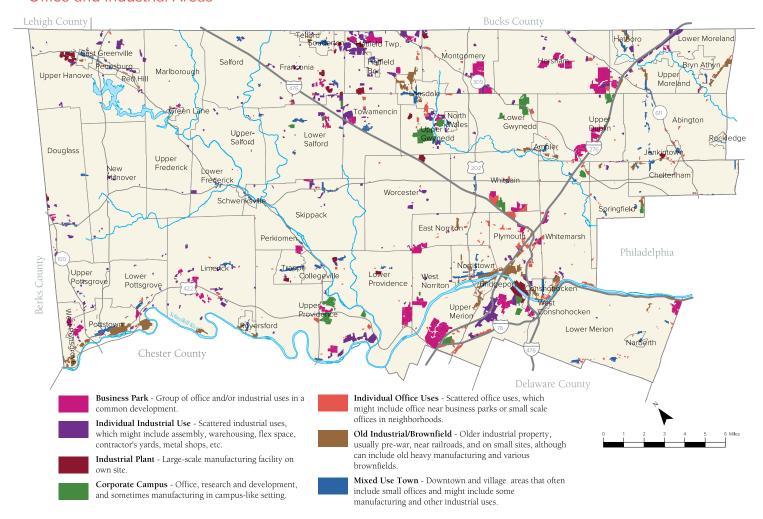
Health and human service provider case managers and other frontline workers are not immune to the financial challenges of living in or near the communities they work in. Pay rates in the nonprofit sector are similar to those of the retail industry.

# Employers Need Homes for All

In short, businesses and employers need homes that all types of employees can afford. It becomes a challenge to attract and retain strong employees if it's hard to find a place to live. When workers live far from where they work, the tradeoff may be a longer commute. This, in turn, clogs our roadways—especially in areas where public transportation isn't an option. For those who need to live close to where they work—our fire, police, emergency personnel, and health care workers—not being nearby in the event of an emergency is a detriment to everyone.

Employer-assisted housing may conjure images of factory towns, but it's a model with proven success. Stable housing promotes a more stable workforce. Employers across the country help employees meet housing needs by providing financial assistance toward a home purchase. Employers can (and do) provide homebuyer workshops, discounts on housing services (such as realtors, home

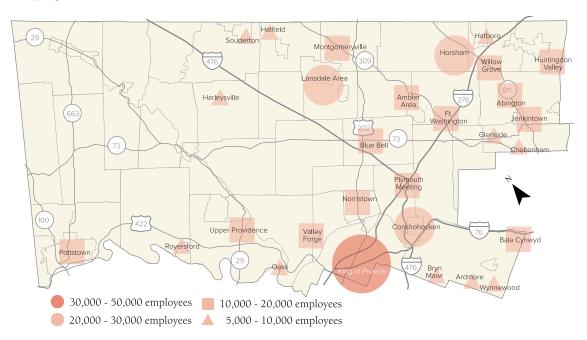
#### Office and Industrial Areas



inspectors, energy audits). Other possibilities include rental assistance or secondary gap financing.

Locally, the University of Pennsylvania created a well-publicized forgivable loan program and a closing cost reduction program that are tied to home purchases in a specific geographic area around the university. Employees of the University of Pennsylvania Health System are also eligible for both programs; the programs can be used jointly. The forgivable loan monies can be used toward closing costs or home improvements. The Closing Cost Reduction Program offers mortgage financing options in a much larger area in West Philadelphia with discounted closing costs for the purchase and refinancing of a home within the boundary area.

#### **Employment Centers**



## Conclusion & Recommendations

Montgomery County is a vibrant, diverse, and prosperous county. To keep it that way and build upon all the things that make it a desirable place to live, work, learn, and invest, we all have a role to play to make housing affordability a reality. Taking into account all of the research available, best practices, and the changing landscape of our communities and economy, the primary recommendation of this report is for the Montgomery County Board of Commissioners to create a permanent "Homes for All Coalition" with the responsibility of supporting and advocating on all matters related to housing affordability in Montgomery County.

In conclusion, the Homes for All Co-Chairs, Advisory Board, and the staff/research team recommend that the Montgomery County Board of Commissioners and county leadership do the following to advance housing affordability for all residents:

- Continue the work of Homes for All within the successful framework of Your Way Home, whose members include county and municipal government officials, business leaders, housing developers, school district representatives, housing advocates, health and human services leaders, philanthropic foundations, financial institutions, and residents.
- Provide toolkits, training, and technical assistance to municipal officials to encourage zoning reform, incentives, and other strategies to advance the development of more affordable housing in their communities.
- 3. Explore opportunities to leverage and attract more federal, state, local, and private funding for affordable housing development and housing assistance.
- 4. Continue to advance equitable opportunities for all residents to live in safe and accessible housing near their places of work, learning, worship, and health.

# Appendix A:

# Detailed Recommendations for Integration of Homes for All within the Your Way Home Public-Private Partnership

- Establish a standing Homes for All Advisory Team under the Your Way Home
  Advisory Council chaired by a Council member and comprised of business,
  civic, community, education, faith, government, and nonprofit sector leaders
  and organizations to advocate for equitable housing opportunities for all
  Montgomery County residents.
- 2. The Homes for All Advisory Team will meet quarterly to discuss and make recommendations on the following issues:
  - a. Affordable Housing Development and Financing
  - b. Housing Solutions to Drive Job Creation and Economic Revitalization
  - c. Housing Opportunities for Vulnerable Populations
  - d. Municipal Government Revenue and Zoning Reform
- 3. Launch a Homes for All website, email newsletter and social media to educate, engage and inspire policymakers and the public about the value of increasing housing affordability for residents of all economic backgrounds.
- 3. Develop Homes for All toolkits for municipalities, advocates, employers, and faith-based/education/nonprofit/philanthropic organizations.
- 4. Establish a cross-department staff team co-led by the Department of Commerce, the Department of Health and Human Services Office of Housing and Community Development, and the Montgomery County Planning Commission. This includes ensuring that County government departments are regularly addressing and reporting on how their work intersects with the priorities of the Homes for All Coalition.
- 5. Explore long-range opportunities to leverage and secure public and private funding to invest in housing opportunities.

# Appendix B:

# Montgomery County Affordable Housing Strategic Plan Steering Committee Meeting Agenda 05.04.18



### Montgomery County Affordable Housing Strategic Plan Steering Committee Meeting

May 4, 2018 | 10:00 - 11:30 AM

Montgomery County Planning Commission Conference Room, 2nd Floor One Montgomery Plaza, 425 Swede Street, Norristown, PA 19401

#### **Agenda**

#### I. Welcome and Introductions

Emma Hertz, Program Office Administrator, Montgomery County Office of Housing & Community Development

#### II. Strategic Planning Process Overview

Jason Alexander, Principal and Co-Founder, Capacity for Change, LLC

- Purpose
- Methodology
- Steering Committee Roles and Responsibilities

#### III. Montgomery County's Affordable Housing Issues, Challenges & Opportunities

- Planning Commission, Office of Housing & Community Development and Commerce Department Perspectives
- Committee Member Perspectives

#### IV. Next Steps and Action Items

#### V. Adjourn

# Appendix C: Commerce Presentation - 05-04-2018

9/28/2020

## Commerce Department AND THE RELLIANCE AND

- Who
  - Staff & Leadership
- What
  - Organization & Capacity
- - Outreach, Engagement, & Process
- - Our County, Our Communities, Our Region

## Commerce Department

- Business Outreach and Technical Assistance SE PREP & Engage!
- County Loan Program & Economic Development Financing

   MCOLP, PIDA, & IDA
- **Partnerships**
- Core Communities
- Entrepreneurship & Workforce Development
- Website, Branding, Social Media, and Communications

## Commerce Department

- Population 822,522
  - Greater than 4 U.S. States and the District of Columbia
  - Accounted for almost a third of Pennsylvania's population growth from 2010-2016 (SEPTA, 2018)
  - Projected population of approximately 835,000 by 2022
  - 75.9% of population under age 60, median age is 40
  - 55.5% of population with one or more post-secondary degrees, trainings, and/or certifications

## Commerce Department

- Labor Force Approximately 455,954
- County Unemployment Rate 3.9% (02/2018) U.S. 4.1% PA 4.8%
- Average Commute Time 28.1 Minutes (U.S. Census ACS, 2016)

   US 26.1 Minutes
   PA 26.5 Minutes
   Philadelphia 32.7 Minutes

  - Bucks 29.3 Minutes Chester 28.1 Minutes
- Leading Sectors
   Health Care & Social Services

  - Professional, Scientific, & Technical Services Manufacturing

# Commerce Department

COLUMN TOWN THE PROPERTY OF THE PARTY OF THE

- Economic & Workforce Development Opportunities and Challenges Tied to Housing Availability
  - Sophistication of Site Selection (i.e. "The Amazon Effect")
  - Barriers to Employment & Services
  - Development Trends
  - Technology, Business, and Social Impacts
  - Brain Drain
  - Economic Vitality and Viability

# Appendix D: MontCo AHSP Steering Committee Meeting 05.04.18



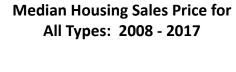
#### **Key MCPC Housing Issue**

Current market/demographic conditions are leading to increasing affordability challenges to homeownership

- Generational Transfer of Property/Wealth
  - ✓ Older residents are staying in their homes longer
  - ✓ Millennials have delayed buying homes but are now at an age where they are starting families, settling down, and looking to buy
- Developers build new units that are aimed at the top of the market
- Municipalities are not required to zone for affordability and may not be open to creative housing solutions (shared units, accessory dwelling units, affordability, etc.)
- Fear of (more) schoolchildren in some areas/school districts is shifting the market away from affordable, first-time homebuyer options
- Available housing inventory and days-on-market are low

All of this contributes to a home purchase being very expensive, which is especially challenging for low-to-moderate income households



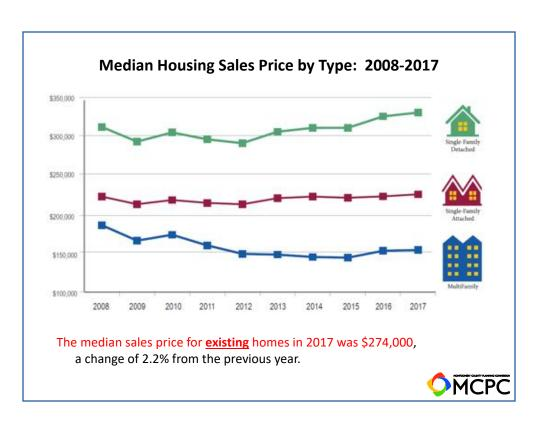


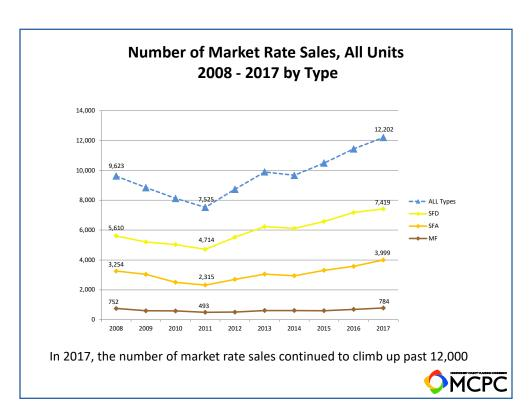


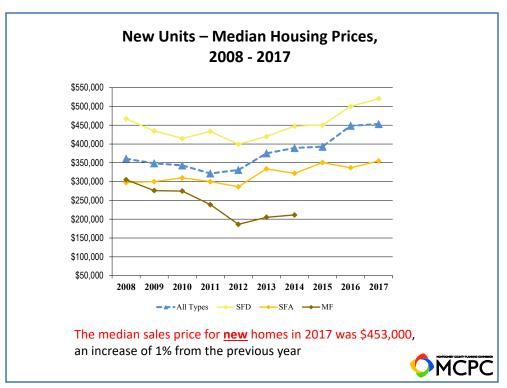
In 2017, Montgomery County had a median sales price of \$285,000.

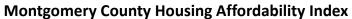
- A price *increase* of \$6,500 in one year.
- Number of days on market decreased by 13 days.



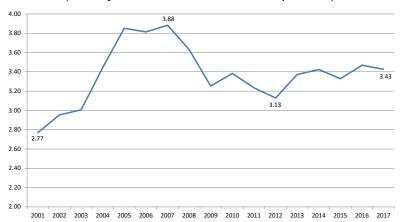








(Ratio of Median Price to Median Family Income)



The higher the ratio, the *less* affordable housing becomes to the average family

Rising inflation and stagnant incomes at the lower end can lead to less affordability



### **Largest Increases in Municipal Median Housing Price since 2003**

Municipality	Median Price in 2017	Change in Sale Price 2003-2017	Percent Change in Sale Price 2003-2017
Lower Merion	\$577,000		59%
Whitemarsh	\$470,000	\$195,000	71%
Narberth	\$445,000	\$185,000	71%
Conshohocken	\$315,000	\$140,000	80%
Upper Providence	\$365,500	\$128,580	54%
West Conshohocken	\$349,950	\$124,759	55%
Marlborough	\$312,500	\$119,500	62%
Trappe	\$315,000	\$118,026	60%
Lower Gwynedd	\$475,000	\$112,300	31%
Lower Salford	\$338,735	\$108,735	47%
Towamencin	\$278,000	\$108,050	64%
Ambler	\$282,500	\$102,500	57%
Franconia	\$312,500	\$100,000	47%
Montgomery	\$335.000	\$100.000	43%

Some traditional sources of moderately priced housing are now out of reach for young homebuyers

Other places like Lansdale, Jenkintown, Hatboro, and Abington with good schools, transit, and walkable neighborhoods could follow this trend



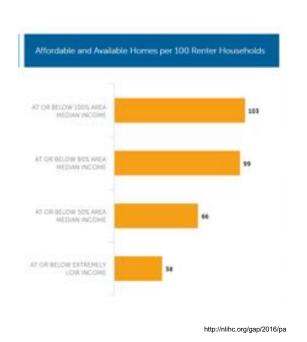


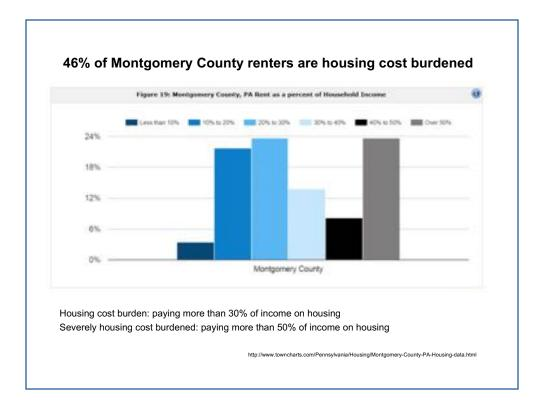
# Montgomery County's Affordable Housing Issues, Challenges, and Opportunities

Montgomery County Office of Housing and Community Development



Pennsylvania has a shortage of 260,000 affordable homes for low income households.





### Homelessness in Montgomery County

23 households sleep outside (on average) every night

30% of the people who experience homelessness are children under age 18



# Accessibility and Access to Affordable Housing

- Concentration of affordable housing in specific areas of the county
- Lack of public transportation limits housing choice
- Habitability and safety of affordable rental housing
- Historic and ongoing discrimination in housing policy and practices

#### Opportunities for

# Affordable Housing

#### · Progress:

- Innovative partners and housing projects in recent years
- County has built 779 units of affordable housing in last 10 years
- \$13M in local/ federal investment has leveraged \$200M in tax credit financing
- · Challenges:
  - Overall cost
  - Funding cuts
  - Public opinion
  - Lack of public transportation

# Commerce Department

- Who
  - Staff & Leadership
- What
  - Organization & Capacity
- How
  - Outreach, Engagement, & Process
- Why
  - Our County, Our Communities, Our Region

# Commerce Department

- Business Outreach and Technical Assistance
   SE PREP & Engage!
- County Loan Program & Economic Development Financing
  - MCOLP, PIDA, & IDA
- Partnerships
- Core Communities
- Entrepreneurship & Workforce Development
- Website, Branding, Social Media, and Communications

# Commerce Department

- Population 822,522
  - Greater than 4 U.S. States and the District of Columbia
  - Accounted for almost a third of Pennsylvania's population growth from 2010-2016 (SEPTA, 2018)
  - Projected population of approximately 835,000 by 2022
  - 75.9% of population under age 60, median age is 40
  - 55.5% of population with one or more post-secondary degrees, trainings, and/or certifications

# Commerce Department

- Labor Force Approximately 455,954
- County Unemployment Rate 3.9% (02/2018)
  - U.S. 4.1%PA 4.8%
- Average Commute Time 28.1 Minutes (U.S. Census ACS, 2016)
  - US 26.1 Minutes
  - PA 26.5 Minutes
  - Philadelphia 32.7 Minutes
  - Bucks 29.3 Minutes
  - Chester 28.1 Minutes
- Leading Sectors
  - Health Care & Social Services
  - Retail
  - Professional, Scientific, & Technical Services
  - Manufacturing

# Commerce Department

- **Economic & Workforce Development Opportunities** and Challenges Tied to Housing Availability
  - Sophistication of Site Selection (i.e. "The Amazon Effect")
  - Barriers to Employment & Services
  - **Development Trends**
  - Technology, Business, and Social Impacts
  - Brain Drain
  - Economic Vitality and Viability

# Appendix E:

# Montgomery County Affordable Housing Strategic Plan Advisory Board Meeting Agenda 08.15.18



#### Montgomery County Affordable Housing Strategic Plan Advisory Board Meeting

August 15, 2018 | 2:00 - 4:00 PM

Montgomery County Planning Commission Conference Room, 2nd Floor One Montgomery Plaza, 425 Swede Street, Norristown, PA 19401

#### **Agenda**

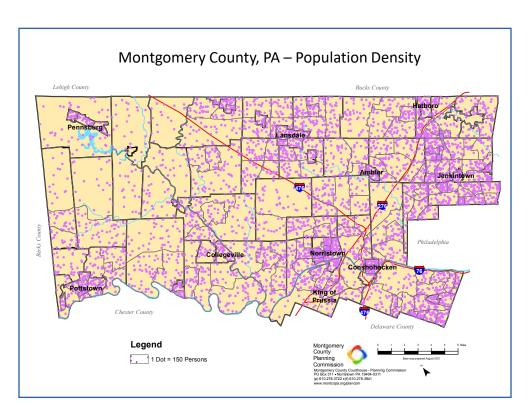
2:00 PM	Welcome and Introductions Emma Hertz, Program Office Administrator, Montgomery County Office of Housing & Community Development
2:10 PM	Presentation and Discussion: Housing Affordability in Montgomery County Today and In The Future Emma Hertz, Program Office Administrator, Montgomery County Office of Housing & Community Development
	Scott France, AICP, Section Chief of County Planning, Montgomery County Planning Commission
2:45 PM	Presentation and Discussion: Developing Affordable Housing: A Non-Profit Perspective Eric Naftulin, Executive Vice President, Federation Housing, Inc.
3:30 PM	Planning Session: Exploration of Potential Strategic Priorities and Stakeholder Research Questions Jason D. Alexander, Principal, Capacity for Change LLC
4:00 PM	Adjourn

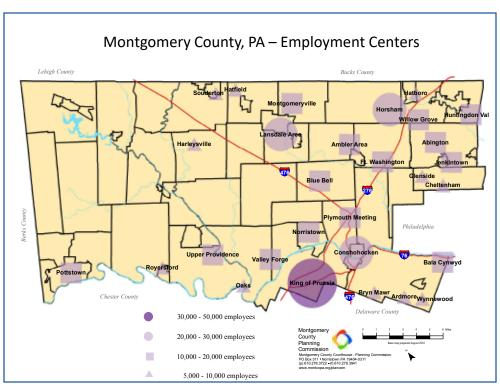
# Appendix F: Advisory Board Meeting 2 Final 08.15.18

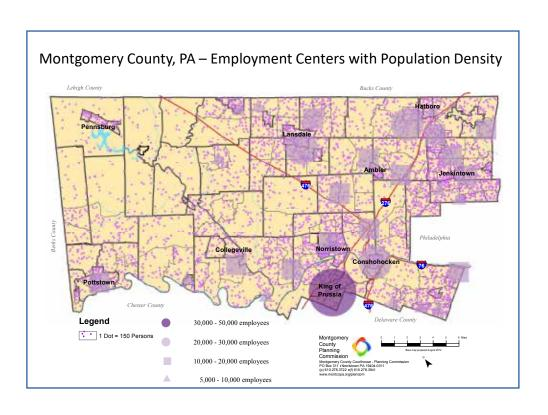


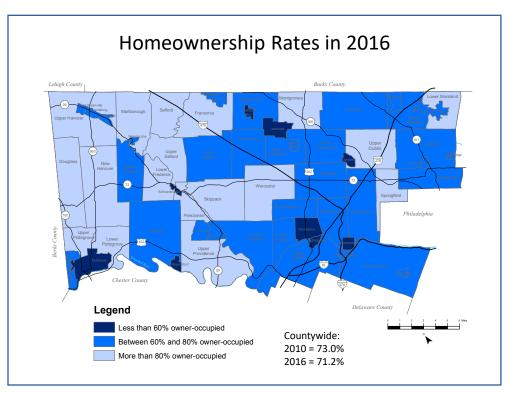
# The Big Picture

- · State of the County
- Trends of Housing
- Economic Development
- Demographics
- Homeownership
- Households
- Prices
- Poverty
- Forecasts













#### **Largest Increases in Municipal Median Housing Price since 2003**

Municipality	Median Price in 2017	Change in Sale Price 2003-2017	Percent Change in Sale Price 2003-2017
Lower Merion	\$577,000	\$215,000	59%
Whitemarsh	\$470,000	\$195,000	71%
Narberth	\$445,000	\$185,000	71%
Conshohocken	\$315,000	\$140,000	80%
Upper Providence	\$365,500	\$128,580	54%
West Conshohocken	\$349,950	\$124,759	55%
Marlborough	\$312,500	\$119,500	62%
Trappe	\$315,000	\$118,026	60%
Lower Gwynedd	\$475,000	\$112,300	31%
Lower Salford	\$338,735	\$108,735	47%
Towamencin	\$278,000	\$108,050	64%
Ambler	\$282,500	\$102,500	57%
Franconia	\$312,500	\$100,000	47%
Montgomery	\$335,000	\$100,000	43%

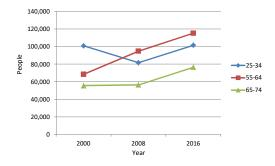
Some traditional sources of moderately priced housing are now out of reach for young homebuyers

Other places like Lansdale, Jenkintown, Hatboro, and Abington with good schools, transit, and walkable neighborhoods could follow this trend

# Demographics - Age

Millennials: Current age = 22-37 Boomers: Current age = 54-72

- 25-34 year old cohort (millennials in 2016) has grown the last ten years, but it is very similar to the same age cohort back in 2000
- 55-64 and 65-74 year old cohorts (mostly baby boomers in 2016) are dramatically growing



### Demographics - Age

- Boomers are staying in their homes longer than previous generations
- Millennials are buying homes and starting families later than previous generations
- This combination has resulted in a "mismatch" of generational cycles causing a housing inventory shortage and higher housing prices
- Other implications await...

# Housing recovery suffers, but don't blame the millennials

 Baby boomers are staying in their big suburban homes far longer than previous generations did at this age.

That is having repercussions down the housing supply line.

By AMEE PICCH | MOREYWATCH | June 6, 2018, 5150 AM

Real estate headache: Baby boomers who won't sell their homes Are Baby Boomers the Key to the Housing Market Shortage?

Who Will Buy Baby Boomers' Homes?

How Millennials Are Impacting the Housing Market

Millennials Could Be at Fault for Hindering Home Growth Values

### **Household Composition**

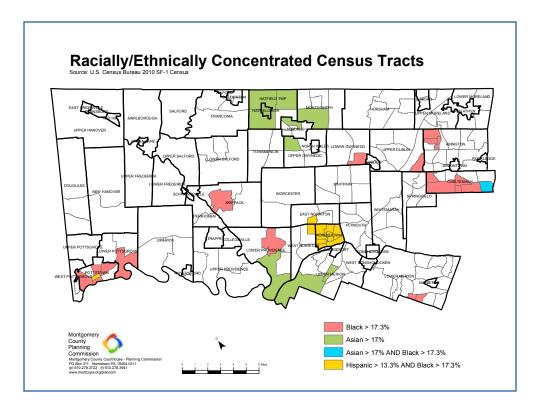
	2000		2010		2016	
	Absolute	Percent	Absolute	Percent	Absolute	Percent
Total Households	286,098		307,750		312,447	
With Child under 18	97.199	34.0%	100.047	33.2%	98.711	31.6%

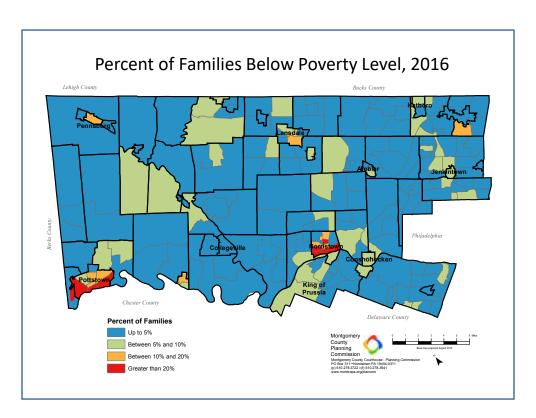
- · Households with children are declining as a percent of the county
- But Household sizes are increasing for the first time in decades. 41 of 62 municipalities have increased since 2010.
- · Renter Household sizes experiencing the most growth

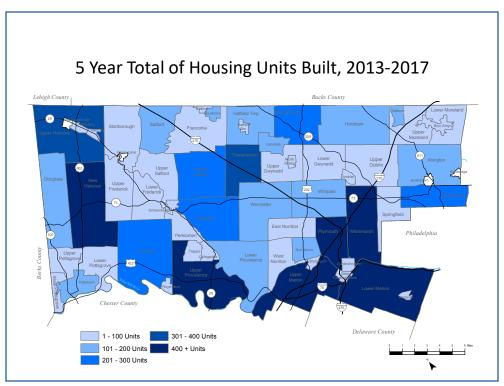
	2000	2010	2016
Average HH Size	2.54	2.53	2.56
Owner Avg. HH Size	2.74	2.70	2.72
Renter Avg HH Size	1 99	2 08	2 15

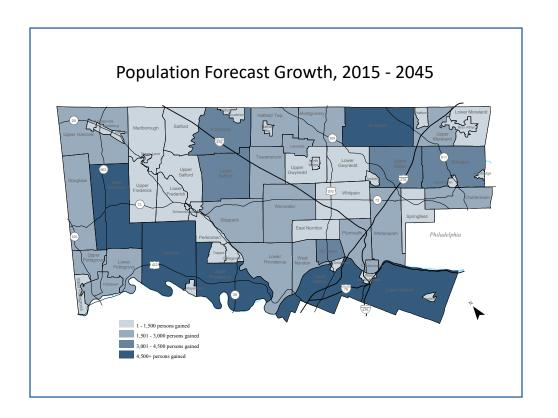
# Demographics – Race/Ethnicity

- The county is becoming more racially diverse at a rapid rate
- From 2010 to 2017:
  - Total Population Growth = 3.1%
    - White Alone Growth = -0.2%
    - Black / African-American Alone Growth = 13.2%
    - Asian Alone Growth = 23.7%
    - Hispanic Growth = 24.3%
- The non-white population has grown 18.8% and accounts for 20.1% of the total population in 2017
- Immigration Since 2010, the county has grown by 26,145 people and 18,223 came from International Migration









## Trends in Housing Development

#### **Positive**

- Infill and redevelopment in and around employment centers
- Denser housing types (MF & SFA) dominant
- Construction levels showing recovery

#### Negative

- Cost of new construction
- Focus on "Luxury" rental development
- Smaller inventory pushing prices up
- Ownership on the decline

### **County Housing Cost Burden**

- Overall, 32% of households are housing cost burdened (paying more than 30% of monthly income towards housing costs) 48% of Renters.
- The lowest incomes are more likely to be housing cost burdened both renters and owners.
- Renters with income levels from \$20,000 to \$50,000 are more likely to carry high burdens than owners.
  - Renters have better options as their income goes up, but experience the most stress at lower incomes

	Paying More Than 30%		
Household Income	Owner-Occupied	Renter-Occupied	
Less than \$20,000	93.1%	90.6%	
\$20,000 to \$34,999	69.4%	86.3%	
\$35,000 to \$49,999	49.5%	58.0%	
\$50,000 to \$74,999	39.9%	27.6%	
\$75,000 or more	9.7%	4.4%	

# County Rental Housing Cost Burden Over Time

• A smaller percentage of rental households pay a lower portion (less than 25%) of their income towards their rent compared to 2000.

Year of Data	2000	2012-2016
Occupied units paying rent	75,476	81,542
Less than 15.0 percent	20.0%	13.1%
15.0 to 19.9 percent	17.1%	13.6%
20.0 to 24.9 percent	13.9%	12.8%
25.0 to 29.9 percent	11.1%	12.2%
30.0 to 34.9 percent	7.2%	8.4%
35.0 percent or more	25.8%	39.9%

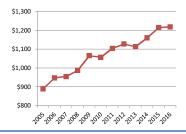
 The percentage of households paying over 35% of their income towards rent has increased over the last 5 years and is substantially greater than in 2000.

#### **Gross Rent**

- Table below shows the increase in units with rent over \$1,500 outpacing net added units, and decrease of units with rent under \$750
- Median Gross Rent has doubled the pace of inflation since 2010

Year of Data	2010	2016	Difference	Percent
Occupied units paying cash rent	80,100	87,422	7,322	
Gross Rent Over \$1,500	14,337	25,183	10,846	
Gross Rent Under \$750	14,123	9,373	-4,750	
Median Gross Rent	\$1,057	\$1,218	\$161	15.2%

Inflation, 2010-2016 = 7.7%



Purchasing and Rent Affordability

# Home Purchasing Affordability in 2017 – Moderate Income

#### **4 Person Family**

10% Down Payment 20% Down Payment

		Percent of Transactions		
Area Median	Affordable	Affordable		
Income	House Value	All Units	New Units	
\$83,200	\$311,300	57%	15%	
\$83,200	\$357,800	67%	29%	

Monthly Housing Payment = \$2,080

#### 2 Person Family

 Area Median
 Affordable
 Affordable

 Income
 House Value
 All Units
 New Units

 \$66,600
 \$249,500
 39%
 6%

 \$66,600
 \$286,700
 51%
 10%

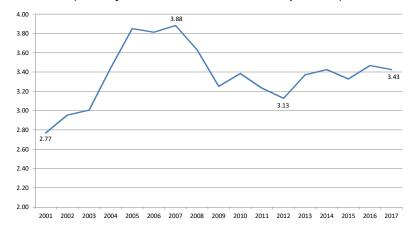
**Percent of Transactions** 

10% Down Payment 20% Down Payment

Monthly Housing Payment = \$1,665

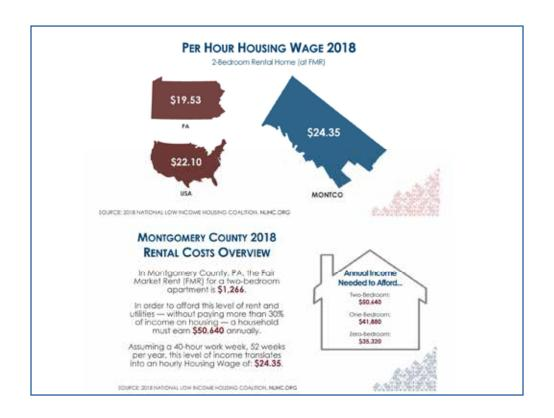
#### Montgomery County Housing Affordability Index

(Ratio of Median Price to Median Family Income)



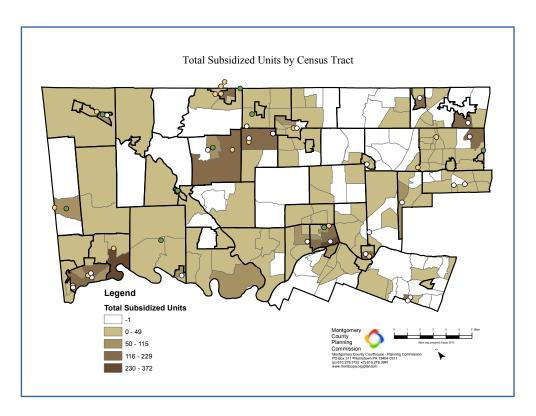
The higher the ratio, the *less* affordable housing becomes to the average family

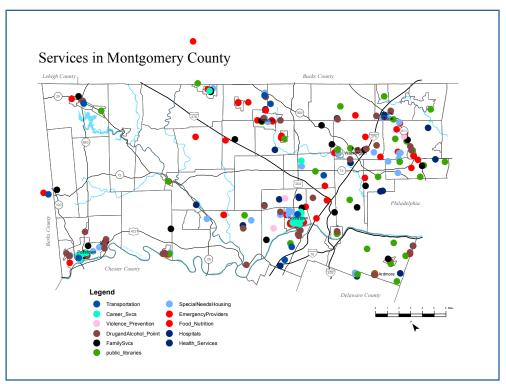
Rising inflation and stagnant incomes at the lower end can lead to less affordability



## Takeaways from the Data

- Infill and redevelopment in and around employment centers
- · Homeownership declining
- Housing prices going up based on age demographics and market patterns
- Household sizes increasing, especially renters
- Immigration driving growth what does that mean for housing
- More racial diversity, but still concentrations
- Poverty concentrated, but also in more locations
- · Cost burdens are rising
- Rental market most severe issues with lower incomes, but dominance of new luxury construction also of concern
- Affordability is set to become an even greater issue





# Appendix G:

# Montgomery County Affordable Housing Strategic Plan Staff Advisory Board Meeting Agenda 12.04.18



# Montgomery County Affordable Housing Strategic Plan Advisory Board Meeting

December 4, 2018 | 2:00 - 3:30 PM

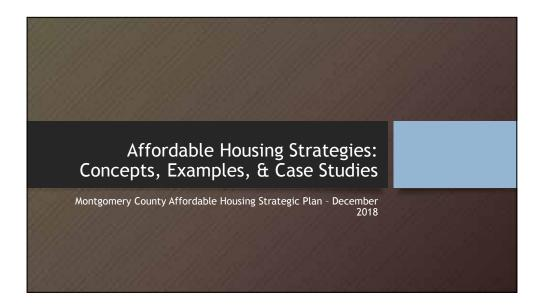
Montgomery County Planning Commission Suite 202, Montgomery Room One Montgomery Plaza, Norristown, PA 19404

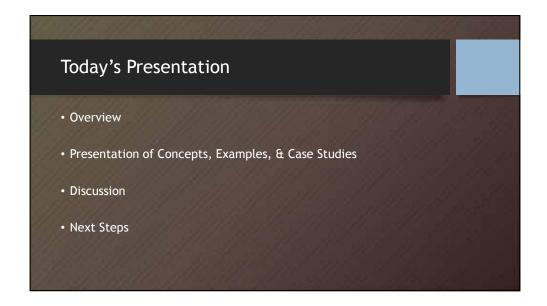
#### **Agenda**

- I. Welcome and Introductions
- II. Presentation: Best Practices in Creating Affordable Housing
  - Zoning Tools for Municipalities
  - Development Incentives, Innovations and Public-Private Partnerships
- III. Discussion: Affordable Housing Priorities for Montgomery County
  - What kinds of affordable housing do we want to develop and for whom?
  - How can the County and its partners incentivize, subsidize and/or regulate the development of affordable housing?
- IV. Next Steps and Action Items
- V. Adjourn

# Appendix H: MontCo Affordable Housing Advisory Board Presentation - 12-04-2018

9/28/2020







# Concepts, Examples, & Case Studies • One House, One Family - West Reading, Pennsylvania • West Reading Community Revitalization Foundation (WRCRF), a 501c3 Elm Street and Main Street organization • House Rehabilitation program seeded by local philanthropy • Targeted neighborhood renters as prospective first-time home buyers • Education and support for buyers • Designed to ensure long-term residency by buyer and continual reinvestment in neighborhood

- Golden State Future 2018 California Ballot Initiatives
  - Proposition 1: Veterans and Affordable Housing Act (Statewide)
    - \$4 billion General Obligation Bond to create homeowner assistance programs with specific goals to support stable housing opportunities for veterans, struggling families, the homeless, and individuals with disabilities
    - Passed 54%-46%
  - Proposition 2: No Place Like Home (Statewide)
    - Reallocation of \$2 billion in previously appropriated funding that is dedicated to addressing the housing needs of those experiencing chronic homelessness, people with disabilities, and people living with mental illness
    - Passed 61%-39%


- Golden State Future 2018 California Ballot Initiatives
  - Measure C (City and County of San Francisco)
    - Gross receipts tax on businesses with income above \$50 million, expected to raise \$300 million annually that will be dedicated towards affordable housing, wrap around services for the chronically homeless, and legal assistance programs
    - Passed 60%-40%
  - Measure HH (East Palo Alto) -
    - Parcel tax on commercial office space over 25,000 sq. ft.; estimated to raise \$1.675 million to be dedicated funding for job training, STEM, and affordable housing construction
    - Passed 76%-23%

- Golden State Future 2018 California Ballot Initiatives
  - Measure H (Santa Cruz)
    - \$140 million general obligation bond to provide affordable housing for local workers (teachers, healthcare workers, farmworkers, etc.) as well as vulnerable
    - Failed 2/3 majority, 52%-47%
  - Measure M (Santa Cruz)
    - Rent control measure that would require relocation assistance for tenants evicted without just cause and limit rent increases on apartments built before 1995
    - Result TBD, Council looking at alternative remedies

- Competitive Counties Fairfax County, Virginia & Prince George's County, Maryland
  - Fairfax County Emphasis on the "Why"
    - · County is "at a crossroads"
    - West of Washington, D.C.; notably locations include Mt. Vernon, Tyson's Corner, Lorton, Reston, and Langley

    - Population of approximately 1.2 millionMedian income for a household of 4 is \$110,000

# Concepts, Examples, & Case Studies • Competitive Counties - Fairfax County, Virginia & Prince George's County, Maryland • Fairfax County - Emphasis on the "Why" • Overall "Why" - When everyone has access to affordable housing • Positive Outcomes are more likely for families and children, including better educational outcomes for repeale of all ages • People have better prospects for upward economic mobility and self-sufficiency • Employers can hire workers who able to live close to where they work, and there is less congestion on our roads • Persons with disabilities • One Fairfax Policy and housing as a component of equity • In 2017, Fairfax County Board of Supervisors and the Fairfax County School Board adopted the "One Fairfax" racial and social equity policy to "ensure all individuals in our community have an opportunity to reach their highest level of personal achievement" - affordable and high-quality housing is seen as a component to increasing access to opportunity



- Competitive Counties Fairfax County, Virginia & Prince George's County, Maryland
  - Fairfax County Emphasis on the "Why"
    - The "Why" as it relates to Economic Success to ensure businesses locate in, stay in, and grow in Fairfax County, housing affordability is identified as a "critically important"
      - Further Diversify Economy
      - Create Places Where People Want to Be
      - Improve Speed, Consistency, and Predictability of the Development Process
      - Invest in Natural and Physical Infrastructure
      - Achieve Economic Success through Education and Equity
      - Increase Agility of County Government

- Competitive Counties Fairfax County, Virginia & Prince George's County, Maryland
  - Prince George's County Operationalizing Strategies
    - Population of approximately 912,000
    - Median Income of approximately \$82,000
    - Borders Washington, D.C. to the east; places include College Park, Greenbelt, Joint Base Andrews, Oxon Hill, and Bowie
    - Major hub of federal public sector entities/employment

- · Competitive Counties Fairfax County, Virginia & Prince George's County, Maryland
  - · Prince George's County "Two-Pronged Approach"
    - Cross-Cutting Strategies to expand housing policies
      - Enhance policies and incentives to promote housing development and preservation throughout the county.
      - Increase collaboration, coordination, and transparency.
      - Expand funding and diversify mechanisms to increase development and other housing opportunities.
    - Targeted Strategies to respond to market conditions

      - Encourage new, context-sensitive development that expands housing types to serve the county's diverse population and distinct geographic character.
         Improve quality of the county's existing housing supply, including older homes and income restricted properties, and help keep housing costs low to stabilize residents at-risk of displacement.
      - Use new housing development and coordinated public investments to build strong economic opportunity and revitalize neighborhoods.

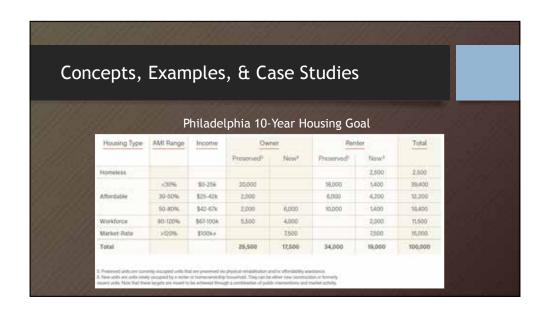
- Competitive Counties Fairfax County, Virginia & Prince George's County, Maryland
  - Prince George's County
    - Specific operational actions tied to case studies from comparable areas
      - Property Tax Relief for homeowners Philadelphia, Pennsylvania
      - Inclusionary Zoning Fairfax County, Virginia
      - Expedited Permitting Montgomery County, Maryland
      - Preservation Ordinance Arlington, Virginia
      - Employer-Assisted Housing Baltimore, Maryland
    - Each case study snippet explains why the operation action is relevant to Prince George's County, how it is done, and what the results are for the identified example place
    - · Emphasis on tying long-term investment to areas of "strategic development" in

- Lonestar Livability Texas Housing Foundation
  - Regional Housing Authority for the six (6) Counties surrounding Travis County and Austin, Texas
  - Counties averaged a growth rate of 18% from 2010 to 2017 and include fifty (50) municipalities;
  - In 2016, an average 32% of mortgaged homes and 46% of renters struggled with housing costs
  - Initial challenge for entity was to differentiate from being a part of government, while also being recognized as a part of government
  - Financial sustainability driven by the goal of "not being a burden to taxpayers"; utilizes P3s, management fees, and traditional financial mechanisms (HOME, LIHTC); entrepreneurial mindset
  - Since 2005, THF has financed \$300+ to develop and acquire 3,000+ homes across Texas

- Equity in the City of Brotherly Love Philadelphia, Pennsylvania
  - Structured plan around five (5) key themes with actions and concepts:
    - Housing Our Most Vulnerable Residents
    - Preserving and Protecting Long-Term Affordability
    - Providing Pathways to Sustainable Home Ownership and Wealth Creation
    - Encouraging Equitable Growth without Displacement
    - Enabling Efficient and Innovative Development and Rehabilitation to Promote Greater Housing Choice
  - Structured and multi-faceted approach to implementation
  - Annual scoring process to measure progress and achievement of metrics  $\boldsymbol{\epsilon}$  goals

- Equity in the City of Brotherly Love Philadelphia, Pennsylvania
  - Emphasis on Existing Housing Stock
    - 88% of homes were built prior to 1988
    - 29,000 residential properties below average exterior condition
    - 31,000 housing units without complete kitchens
    - 27,000 housing units without complete plumbing facilities
    - 11,000 exterior residential property violations
  - From 2008-2016, Philadelphia lost 13,000 lower-cost housing units while adding 6,000 units at the top of the market
  - Philadelphia is expected to add 25,000 households in the next 10 years

- Equity in the City of Brotherly Love Philadelphia, Pennsylvania
  - Implementation Process:
    - Annual evaluation of progress and implementation through use of a scorecard
    - Implementation timeline is preceded in plan document by a discussion of current resources and the "gap" of new resources needed/to be added
    - Five-Year implementation timeline built around key themes and specific activities
    - In regards to current housing stock, goals across type of housing and use of housing (owner-occupied and renter occupied) are included; plan provides targets for number of new and preserved units across Housing Type, AMI Range, and Income with a 10 Year Goal of 100,000 units new or preserved aggregate



# Discussion What did you like that you heard today? What should the housing priorities be for Montgomery County? How should we/do we bring together the strategies that excite everyone with the priorities that interest everyone?

# Next Steps • Follow-up Readings and Correspondence • Public Engagement • Meeting Wrap-Up

#### Appendix I: May 24 2019 Agenda



#### Montgomery County Affordable Housing Strategic Plan Advisory Council Meeting

May 24, 2019 10:00 am- 12:00pm Commissioner Board Room, 8<sup>th</sup> Floor One Montgomery Plaza, 425 Swede St, Norristown, PA 19401

#### Agenda

- I. Welcome and Introductions
- II. Research Findings Report Presentation and Discussion
- III. Next Steps
  - A. Draft Recommendations Report
  - B. Final Advisory Board Meeting September 2019
- IX. Adjourn

#### Appendix J: Montgomery County Homes for All Research Findings May 24 2019



#### Homes For All Project Overview



Homes For All is a two-year, multi-sector planning project whose purpose is to identify, evaluate and recommend public, private and social sector strategies to ensure that everyone who lives, works, learns and invests in Montgomery County, Pennsylvania has the opportunity to live in an affordable home and a thriving community.

mage: https://cjjc.org/

May 24, 2019

Homes For All Research Findings

#### Homes For All Advisory Board

Emma Hertz, Montgomery County Office of Housing & Community Development, Co-Chair

Jody Holton, Montgomery County Planning Commission, Co-Chair

David Zellers, Jr., Montgomery County Commerce Department, Co-Chair

Bill Brown, Advanced Living Communities

Pastor Ed Crenshaw, Victory Church

Rochelle Culbreath, SEPTA

Mark Deitcher, Mission First Housing Group

Rob Henry, Greater Valley Forge Transportation Management Association

Joel Johnson, Montgomery County Housing Authority

Crandall Jones, Borough of Norristown

Justin Keller, Borough of Pottstown

Carissa Koll-Hazelton, Lower Merion Township

Marianne Lynch, Habitat for Humanity Montgomery and Delaware Counties

Judy Memberg, Genesis Housing

Eric Naftulin, Federation Housing

David Ohman, Univest

May 24, 2019

Ouida Simpson, Dwyer Dobbs Healthcare Solutions

Shelly White, Santander Bank

Homes For All Research Findings

#### Research Team

Jason Alexander, Capacity for Change LLC

Scott France, Montgomery County Planning Commission Anne Leavitt-Gruberger, Montgomery County Planning

Commission

Kathy Packowski, Triad Associates

Gerard Pescatore, Montgomery County Office of Housing &

Community Development

Jade Utz, Montgomery County Commerce Department

Irene Woodward, Triad Associates

## The Challenge of Housing Affordability in Montgomery County

Affordable homes are increasingly out of reach for Montgomery County residents of all income levels and backgrounds:

- Nearly 50% of renters are rent burdened, paying over 30% of their monthly income on housing costs, often at the expense of their health.
- An increasing number of seniors cannot afford to age in place.
- People who work (or could work) in Montgomery County cannot afford to live here, making it harder for employers to recruit and retain talent to help grow their businesses and the local economy.
- Vulnerable residents, including low-income families with children, recent immigrants and people
  with disabilities, are often on the brink of eviction and facing the threat of homelessness.
- Housing instability negatively impacts the academic performance of K 12 and college students, affecting their future career opportunities.
- Aging housing stock, development costs, and zoning codes make it hard for developers to build and renovate affordable homes in new and emerging housing markets countywide.
- People of color and low-income people often experience discriminatory housing practices.

#### Research Methodology

- 1. Analysis of Montgomery County Housing Data and Trends
- 2. Advisory Board Planning Sessions
- 3. Key Informant Interviews
- 4. Focus Groups / Listening Sessions
- 5. Surveys of Municipal and Social Sector Leaders
- 6. National Scan of Housing Trends and Promising Practices

May 24, 2019 Homes For All Research Findings

# Analysis of Montgomery County Housing Data and Trends

**Key Findings** 

May 24, 2019

Homes For All Research Findings

## Affordable Homes Are Out of Reach For Many Pennsylvanians

- PA has the 20<sup>th</sup> highest housing wage in the United States, the hourly wage a renter needs to earn in order to afford a rental home of a particular size at the Fair Market Rent.
- To be affordable, the cost of rent and utilities must not exceed 30% of household income.
- Housing wage is calculated by dividing the income needed to afford the Fair Market Rent for a particular size home by 52 (weeks per year), and then divide by 40 (hours per work week).

Source: National Low Income Housing Coalition, Out of Reach 2018

May 24, 2019 Homes For All Research Findings

## Affordable Homes Are Out of Reach For Many Montgomery County Residents

Comparison	Pennsylvania	Montgomery County
Total Number of Households	4,961,929	309,884
Total Number and Percent of Renters	1,536,223 (31%)	86,255 (28%)
Housing Wage for Two-Bedroom Apartment	\$19.53	\$24.35
Fair Market Rent for a Two-Bedroom Apartment	\$1,015	\$1,266
Annual Income Needed to Afford a Two-Bedroom Apartment	\$40,616	\$50,640
Hours Needed to Work Per Week at Minimum Wage (\$7.25/hr) to Afford a Two-Bedroom Apartment	108	134
Hours Needed to Work Per Week at Mean (Average) Renter Wage to Afford a Two-Bedroom Apartment	52	52

Source: National Low Income Housing Coalition, Out of Reach 2018

Nay 24, 2019

Homes For All Research Findings

#### Housing Cost Burden in Montgomery County

31%

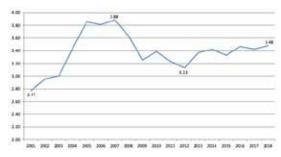
of all households in Montgomery County were housing cost burdened in 2017, spending more than 30% of their income on housing costs.

- 25% of homeowners were housing cost burdened in 2017.
- 46% of renters were housing cost burdened in 2017.
- Median Gross Rent has doubled the pace of inflation since 2010.
- Apartments with a gross rent of over \$1500 increased by 12,064 units while apartments under \$750 decreased by 5,144 units from 2010 to 2017, resulting in fewer units available to low-income renters.

Sources: U.S. Census American Community Survey – 2017 Five-Year Estimates; Montgomery County Planning Commission
May 24, 2019
Homes For All Research Findings

## Home Ownership Affordability in Montgomery County in 2018

- The ratio of Montgomery County's median housing price to median family income was 3.48. The higher the ratio, the less affordable housing becomes to the average family.
- The median sales price of homes in Montgomery County was \$295,000.
- 50% of homes sold in Montgomery County were affordable to a family at the median income level.



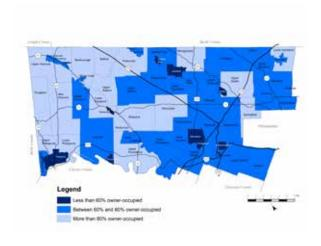
Montgomery County Housing Affordability Index

Source: Montgomery County Planning Commission

May 24, 2019

Homes For All Research Findings

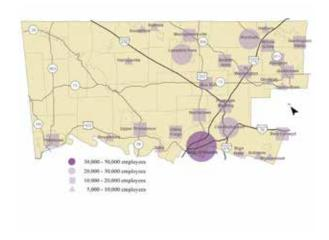
#### Home Ownership Rates 2016



Source: Montgomery County Planning Commission

May 24, 2019 Homes For All Research Findings

### Employment Centers in Montgomery County



Source: Montgomery County Planning Commission

May 24, 2019 Homes For All Research Findings

### Median Housing Prices By Municipality 2018



Source: Montgomery County Planning Commission

Homes For All Research Findings

### Largest Increases in Median Housing Price

Municipality	Median Price in 2017	Change in Sale Price 2003-2017	Percent Change in Sale Price 2003-2017
Lower Merion	\$577,000	\$215,000	59%
Whitemarsh	\$470,000	\$195,000	71%
Narberth	\$445,000	\$185,000	71%
Conshohocken	\$315,000	\$140,000	80%
Upper Providence	\$365,500	\$128,580	54%
West Conshohocken	\$349,950	\$124,759	55%
Marlborough	\$312,500	\$119,500	62%
Trappe	\$315,000	\$118,026	60%
Lower Gwynedd	\$475,000	\$112,300	31%
Lower Salford	\$338,735	\$108,735	47%
Towamencin	\$278,000	\$108,050	64%
Ambler	\$282,500	\$102,500	57%
Franconia	\$312,500	\$100,000	47%

Lansdale, Jenkintown, Hatboro, Abington and other municipalities with good schools, transit, and walkable neighborhoods may follow this trend. Source: Montgomery County Planning Commission May 24, 2019

Homes For All Research Findings

### Families Living Below the Poverty Rate

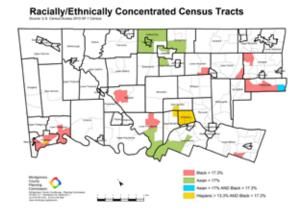


Source: Montgomery County Planning Commission

May 24, 2019

Homes For All Research Findings

#### Racially and Ethnically Concentrated Census **Tracts**



Source: Montgomery County Planning Commission

May 24, 2019

Homes For All Research Findings

# Advisory Board Planning Sessions

**Key Findings** 

May 24, 2019

Homes For All Research Findings

17

## People Affected By The Lack of Affordable Housing In Montgomery County

- Retail, Manufacturing, Healthcare, Tourism and other Corporate and Small Business Employers and Their Current/Prospective Workforce
- Police, First Responders, Teachers and Other Public Servants Who Cannot Afford to Live Where They Work
- Seniors Who Wish to Age In Place In Their Home Communities and Near Their Families
- Adults with Disabilities
- · People Experiencing Housing Discrimination Based on Race or Gender
- Low-Income Families and Children
- Veterans, Active Military and Their Families

May 24, 2019

Homes For All Research Findings

### Strategic Priorities for Housing Development In Montgomery County

- Keeping housing affordable for all homeowners and renters
- Advancing equitable access to housing for low-income families, communities of color, vulnerable seniors and people with disabilities
- Stimulating economic growth and neighborhood revitalization
- Deconcentrating poverty and promoting affordable housing in high opportunity areas
- Encouraging municipalities to remove zoning barriers
- Streamlining acquisition and approval processes for housing developers
- Mobilizing policymaker, business and public support
- Strengthening multi-sector collaboration
- Leveraging new funding opportunities

May 24, 2019 Homes For All Research Findings 14

### Key Informant Interviews

**Key Findings** 

#### List of Key Informants

- Lou Beccaria, Phoenixville Community Health Foundation
- Victoria Bourret, National Low Income Housing Coalition
- 3. William Brown, Advanced Living Communities
- 4. Amanda Dennise, North Hills Manor
- 5. Jacob Fisher, Pennrose
- 6. Kesha James, Esq. and Susan Strong, Esq., Legal Aid of Southeastern Pennsylvania
- Marianne Lynch, Habitat for Humanity of Montgomery and Delaware Counties

- 8. Giridhar Mallya, Robert Wood Johnson Foundation
- Bryce Maretzki, Pennsylvania Housing Finance Agency
- 10. Judy Memberg, Genesis Housing Corporation
- 11. Eric Naftulin, Federation Housing, Inc.
- 12. Jerry Nugent, Montgomery County Redevelopment Authority
- 13. Rachel Wentworth, Housing Equality Center of Pennsylvania
- 14. Tim Whelan, Cumberland County Housing and Redevelopment Authorities

May 24, 2019 Homes For All Research Findings

#### Key Informant Insights: Housing Challenges

#### For residents:

- Availability of decent units at an affordable price countywide
- As communities revitalize, developers buy up open space and build retail and luxury housing; that's how affordable housing disappears
- Discrimination based on race, gender, income, disability, family size and/or criminal background
- Access to legal and social services (not enough; not well advertised)
- Reasonable accommodations for people with disabilities
- "Income shaming"; "Source of Income" not a protected class

#### Key Informant Insights: Housing Challenges

#### For landlords and property managers:

- Bureaucratic "hassles" in renting units to subsidized households
- · Evictions are a common and costly occurrence

#### For developers and employers:

- 62 municipalities with differing zoning regulations, permitting requirements and fee structures
- Getting local approvals for projects that are contemplated in municipalities where there is a concern about having affordable and low-income housing in their community
- Not enough Low-Income Housing Tax Credit (LIHTC) money
- Cost of land ranges from \$35,000 to \$75,000 per lot
- Employers in the public and private sector from tech companies to to hospitals to public schools are hearing from employees its harder to live in some reasonable distance to their work

May 24, 2019 Homes For All Research Findings

#### Key Informant Insights: Housing Solutions

- Develop additional resources for constructing affordable housing
- Identify and address regulatory barriers including: zoning barriers (density, parking, etc.), environmental barriers, and cost barriers (approval process, permitting, site control)
- Work with municipalities on resolving issues that contribute to challenges to protected classes retaining housing including: nuisance ordinances, crime ordinances, rental ordinances, discrimination
- Work with municipalities and housing developers to use the tools they have to assist in developing affordable housing - zoning of select sites near good schools, jobs, and transportation – "zip codes matter"
- Invest in communities that are going to continue to be marginalized
- Local Source of Income Discrimination Laws and Renters' Tax Credits

#### Key Informant Insights: Housing Solutions

- Prevention through shallow subsidies and light case management, including financial counseling
- Landlord incentive bonuses (ex. If FMR is \$1000, pay \$1100)
- · Housing matching programs
- Support legislative efforts
- Land banking and Community Land Trusts
- Engage local residents
- Appeal to municipalities looking to revitalize their downtown area
- Property managers would like better knowledge of resources to help prevent evictions or stabilize tenants who are on the brink of eviction

May 24, 2019

Homes For All Research Findings

2

### Key Informant Insights: How to Reframe Messages About Affordable Housing

- Many legislators assume people want to leave places like Norristown or Pottstown; most people want to see their current neighborhoods improve as opposed to moving out of them
- We all want to live within 20 minutes of where we work
- "Workforce housing" and "mixed income neighborhoods" build trust with the people you go to church with, you work with, who teach your children or grandchildren - that's how you build community
- What would you rather have more mixed family housing or another warehouse? If another warehouse, where will their workers live?
- Affordable housing makes it possible for people to age in place and remain connected to the communities they raised their children in

May 24, 2019

Homes For All Research Findings

## Key Informant Insights: How to Reframe Messages About Affordable Housing

- Our motto is that "no one should be left behind"
- Demonstrate that new affordable housing will serve residents of the community – not people moving in from outside – like teachers, police and civil servants
- Affordable housing is part of a larger strategy to have walkable and livable communities
- If people can't afford a decent place to live, they can't have a healthy lifestyle
- "Yes In My Backyard"
- Housing costs are rising more quickly than inflation, even more than healthcare – when it impacts middle income households, it gains more political saliency

May 24, 2019 Homes For All Research Findings

### Key Informant Insights: Housing and Social Equity

- There is a growing recognition that many of the inequities we see today in health, social outcomes were created through housing policies that have perpetuated racial and socio-economic segregation and set up a system where disinvestment in those communities has became even easier to do
- Public and private sector policies nationally have led to high opportunity communities being mostly white
- Historically, LITHC properties have been built in the poorest communities, which perpetuates residential segregation
- There is a growing number of local grassroots advocacy groups using organizing and base building strategies to advance equitable housing and land use, often led by low-income people and people of color

### Key Informant Insights: Affordable Housing Public-Private Partnerships

- "That's the only way it's going to work for the future"
- Establish a unified vision and coordination of multiple funding streams AHTF, PHARE, HOME, ESG, CDBG, CoC, LIHTC
- Provide risk capital for "up front" development costs
- Provide gap financing
- Address the stigma of affordable housing
- Promote zoning reform and modern building codes
- Fund grassroots groups to build their voice and power to be able to influence the decisions that matter to their communities

Partners may include realtors, property managers, builders, schools, universities, local governments, social sector organizations, foundations, banks, Office of Housing and Community Development, Housing and Redevelopment Authorities and organizations that have expertise in packaging transactions

May 24, 2019 Homes For All Research Findings

### Focus Groups/Listening Sessions

**Key Findings** 

May 24, 2019

Homes For All Research Findings

#### Focus Groups/Listening Sessions

- 1. Chambers of Commerce
- 2. Children's Roundtable
- 3. Community Meal Clients (Manna on Main Street)
- 4. Department of Health and Human Services Cabinet
- 5. Emergency Shelter Residents and Staff (CHOC; Salvation Army Pottstown)
- 6. Faith Leaders, co-hosted by Norristown Ministerium
- 7. Stepping Up Steering Committee (Commissioner-appointed committee to reduce recidivism among people with mental health diagnoses)
- Valley Forge Tourism and Convention Board

May 24, 2019 Homes For All Research Findings

#### Chambers of Commerce Insights & Ideas

- Business owners may not be aware of how housing affordability directly impacts their business. Data on how this issue affects their ability to attract, hire, and retain workers would be important in advocating for partnerships.
- Many employers are feeling the impact of hiring challenges- especially those in industries like retail, hospitality, manufacturing, assisted living and home healthcare.
- Highlighting the real wages needed to retain housing in Montgomery County is a compelling data point (e.g. \$24/ hour to afford a two-bedroom rental).
- The Chamber Boards are important partners to engage in advocacy and should be a next step in the engagement process.

#### Children's Roundtable Insights & Ideas

- Housing standards are incredibly low for many affordable apartments in which families with children are living, but families are afraid to report habitability issues. Landlords and municipalities (code enforcement) need to be held accountable for ensuring that apartments are held to a livability standard.
- Property taxes are incredibly high in some areas and homeowners are challenged to maintain their properties.
- Developers are building luxury housing that is inflating the pricing in affordable communities.
  This impacts current residents.
- Housing instability and frequent moves cause a significant psychological impact on children. Policies should put children's safety first and be trauma-informed.
- "If there is no stable housing, how can we address any other issues? It starts with housing."
- There are too few resources for homelessness prevention. Early detection of homelessness and homeless prevention resources should be prioritized, including eviction prevention and representation.
- The child welfare system can be an advocate for policy change at the local and state level.

May 24, 2019 Homes For All Research Findings 33

#### Community Meal Client Insights & Ideas

Housing challenges identified by focus group participants:

- · Many are homeless and a few living in cars
- Many are not aware of assistance programs, including Your Way Home
- Security deposits are a challenge
- In general, it appeared that there is a disconnect between services and information dissemination related to those services
- Impact of having a criminal history had on finding housing / jobs

When asked what factors were involved in their moving decision, here are some items people looked for:

- Schools
- Safety
- Clean
- Access to jobs

May 24, 2019

Homes For All Research Findings

## Department of Health and Human Services Cabinet Insights & Ideas

- Housing affordability is a high concern for vulnerable populations. Maintaining
  housing stability long-term is challenging and there are few resources (case
  management, financial assistance, early detection) and no coordinated strategy
  to address this challenge.
- Some populations have very specific concerns that need a tailored response, e.g. youth aging out of foster care, seniors aging in place, persons in substance use recovery, families involved with the child welfare system.
- Housing supports should be integrated across human services fields and through innovative use of county programs- for example, using medical assistance to support housing supports for persons receiving MH treatment, senior home sharing programs, housing prevention/ mediation support across programs.
- The County needs to advocate for policies that set the standard for quality of life.

May 24, 2019 Homes For All Research Findings 35

### Emergency Shelter Residents and Staff Insights & Ideas

Housing challenges identified by focus group participants:

- Housing prices and lack of availability
- Issues with "slumlords"
- High cost of utilities; rent with utilities included was very appealing
- One resident stated people need help with negotiating leases
- If given the opportunity to stay in Norristown or live outside the area, many stated they'd want to live outside (ex. Philadelphia, Lansdale, Pottstown)
- Transit between Norristown and Philadelphia was good, but not between Norristown and other parts of the county, which impacts job prospects; Transit doesn't run much after 10:00 pm
- Full-time job availability
- Impact of having a criminal history had on finding housing / jobs

#### Faith Leaders Insights & Ideas

- Faith leaders / communities often experience housing challenges at the point of crisis. There are not enough resources in the County to address the issue of homelessness, and so many congregations are stepping in to help fill the gap.
- There is a concentration of poverty and affordable housing in Norristown, and the impact is felt in neighborhoods and schools. Many families feel like they have few choices in where they can live.
- Long-term residents and members of congregations are moving outside of the County because it is no longer affordable for them.
- The faith community can play an important role in advocating for housing affordability by helping to tell the story to their members, politicians, and residents.

May 24, 2019 Homes For All Research Findings

### Stepping Up Steering Committee Insights & Ideas

- Persons re-entering from jail have distinct barriers in finding safe, appropriate
  housing and would benefit from special programming to meet their needs. This
  could look like a "stepping down" program that provides housing support, case
  management, and connection to landlords that are willing to rent to returning
  citizens.
- Restrictions on criminal history in the Housing Authority Section 8 and Voucher programs make finding long-term affordable housing a challenge.
- The criminal justice system should integrate housing planning earlier into its processes, including integration of housing support into its pre-trial services.
- The County should establish a public-private partnership that would advocate for affordable housing outside the concentrated area of Norristown to develop long-term, innovative housing solutions and address transit issues. Key partners would include realtors, developers, funders, banks, and landlords.

### Valley Forge Tourism and Convention Board Insights & Ideas

- The retail and hospitality industries definitely feel the impact of the lack of affordable housing through high turnover rates. Turnover costs and maintaining high quality staff are key issues for this industry.
- The retail and hospitality industries may not be connecting housing affordability to turnover directly. Any plan to engage them should clearly outline how commute times impact retention of quality staff.
- Humanize the issue by telling the stories of people who are unable to afford their housing alongside the presentation of data. Do so through strategic use of traditional and social media.
- Housing affordability and living wage issues are interconnected, and employers are sensitive to policies that would increase operating expenses.

May 24, 2019 Homes For All Research Findings 39

### Survey of Municipal Leaders

Key Findings from 30 Survey Responses

May 24, 2019

Homes For All Research Findings

#### Municipal Leader Views on Housing Challenges Facing Their Community

- 45% Housing costs are too high
- 38% NIMBYism
- 24% Not enough homes for sale
- 14% Not enough homes for rent
- 14% Housing units are too far from transit and highway access
- 14% Housing maintenance or code enforcement issues

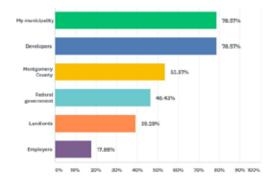
May 24, 2019

Homes For All Research Findings

41

## Municipal Leader Views on the Responsibility for Housing Challenges In Their Community

Q5 Whose responsibility is it to address these housing issues? You may choose more than one answer.



May 24, 2019

Homes For All Research Findings

### Municipal Leader Housing Affordability Priorities

Strategic Issues	Priority Considerations
Municipal actions to increase affordable housing	Duplexes, quads, courtyard units and other housing designs that are "medium density"; Smaller lots and setbacks; Expedited review and approval process
County funding and policy priorities by population	Seniors; People with disabilities; People experiencing homelessness
County funding and policy priorities by income level	Low-income and very low-income
Are there appropriate housing choices for seniors and older adults to age in place?	No clear answer
Are there appropriate housing choices for young families and other residents just starting out?	Slight preference for "yes"

May 24, 2019 Homes For All Research Findings

### Survey of Social Sector Leaders

Key Findings from 109 Survey Responses

May 24, 2019 Homes For All Research Findings

## People Served by My Organization Are Extremely or Very Likely to Experience...

Housing Crisis	Percent
High rent burden	47%
Eviction (or threat)	33%
Unsafe or substandard housing	29%
Homelessness	24%
Housing discrimination	21%
Overcrowding	19%
Mortgage foreclosure (or threat)	13%

May 24, 2019 Homes For All Research Findings

### Social Sector Leaders Extremely or Very Concerned with Access to Affordable Housing...

For Specific Populations	Percent
Low-income families with children	82%
People with disabilities	78%
Seniors	75%
People of Color	73%
Low-income single adults	71%
People with criminal backgrounds	57%

## Social Sector Leaders Extremely or Very Concerned with Housing Discrimination...

For Specific Populations	Percent
Recipients of housing subsidies	38%
People of color	34%
People with disabilities	31%
Recent immigrants	31%
People who identify as LGBTQ	25%
Single-parent families with children	24%

May 24, 2019 Homes For All Research Findings

#### Social Sector Leaders Who Believe More Access to Each of the Following Would Be Extremely or Very Valuable to Advance Homes for All

Resource	Percent
Public transportation	81%
Employment and job training	79%
Flexible housing subsidies	74%
Fair housing advocacy	63%
Eviction prevention	61%
Mortgage foreclosure prevention	53%

# Social Sector Leaders Who Believe Each of the Following Would Be Extremely or Very Valuable to Increasing the Supply of Affordable Housing

Resource	Percent
Encouraging landlords to keep units in a habitable condition at all times	85%
Developing more affordable housing near public transportation and transportation corridors	83%
Encouraging municipalities to update their zoning laws and policies	73%
Establishing a cross-sector partnership focused on advancing equitable access to safe and affordable housing	72%
Creating matching and shared housing programs for vulnerable people	66%
Requiring "set asides" in new housing development projects	63%
Defining housing as healthcare	42%

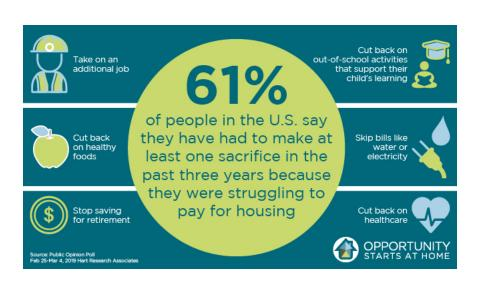
May 24, 2019 Homes For All Research Findings

# National Scan of Housing Trends and Promising Practices

**Key Findings** 

May 24, 2019

Homes For All Research Findings



Source: https://www.opportunityhome.org/resources/2019pollinfographics/

May 24, 2019

Homes For All Research Findings

#### Six Key National Housing Trends

- 1. The affordable housing crisis is getting worse.
- Changing public attitudes about the phrase "affordable housing" requires a strategic communications campaign.
- 3. Housing is a social determinant of health.
- 4. Health system and corporate investments in workforce and affordable housing are growing.
- 5. Advancing social equity is becoming an essential component of affordable housing strategy and practice.
- 6. Formal public-private partnerships are a promising way to raise local visibility, funding and public support for affordable housing.

### The affordable housing crisis is getting worse.

- Nearly two-thirds of renters nationwide say they can't afford to buy a home.
- Home prices are rising at twice the rate of wage growth.
- According to research from the advocacy group Home1, 11 million Americans (roughly the population of New York City and Chicago combined) spend more than half their paycheck on rent.
- Harvard researchers found that in 2016, nearly half of renters were cost-burdened (defined as spending 30 percent or more of their income on rent), compared with 20 percent in 1960.

Source: https://www.curbed.com/2019/5/15/18617763/affordable-housing-policy-rent-real-estate-apartment

May 24, 2019

Homes For All Research Findings

53

### The affordable housing crisis is getting worse.

A variety of market forces, policy decisions, and demographic changes have converged to make building affordable housing a difficult, and politically fraught, proposition:

- Affordable housing policy favors homeowners over renters
- Rising costs of labor and materials mean affordable housing is expensive to build
- Affordable housing suffers from a national "not in my backyard" problem
- As rising rents and home prices push low- and middle-income households farther from major urban centers—where the greatest number of jobs and the most robust public transit systems tend to be—lower housing costs in suburbs and exurbs get offset by increased spending on transportation.

Source: https://www.curbed.com/2019/5/15/18617763/affordable-housing-policy-rent-real-estate-apartment

ay 24, 2019 Homes For All Research Finding

# Changing public attitudes about the phrase "affordable housing" requires a strategic communications campaign.

- Affordable housing campaigns should center on a simple and compelling mission.
- Additional statements of purpose should be developed for each target demographic (e.g., businesses, nonprofits, developers, municipalities, etc.) that speaks to their interests but ultimately aligns with the mission.
- Invest in creating a compelling brand.

Source: National Housing Conference 2019 Annual Symposium: Solutions for Housing Communications, June 6, 2019

May 24, 2019

Homes For All Research Findings

5

# Changing public attitudes about the phrase "affordable housing" requires a strategic communications campaign.

- Messaging strategies:
  - Most demographic groups agree that housing affordability is a serious issue.
  - People want solutions to be local and cross-sector; a public-private partnership.
  - Most popular strategies include: increasing incentives to developers, providing rebates to landlords that set aside apartments to be affordable, creating a dedicated housing fund, renovation for homeowners, and rental assistance.
  - Messaging should focus on "creating a wider range of options" rather than
    on describing housing for a particular income or demographic group, or on a
    specific type of housing to be built.
  - Avoid use of the term "affordable housing".

Source: National Housing Conference 2019 Annual Symposium: Solutions for Housing Communications, June 6, 2019

May 24, 2019

Homes For All Research Findings

## Changing public attitudes about the phrase "affordable housing" requires a strategic communications campaign.

- Dispelling NIMBY-ism strategies include:
  - Collecting stories from community members
  - Highlight housing as healthcare and education
  - Collect data to dispel myths on traffic, poverty, and crime.
  - Recognize that a certain amount of NIMBY-ism is based on racial fears and class tension.
- Campaigns should invest in developing talking points and messaging trainings so that everyone is speaking about the issue with the same core message, framework, and priorities.

Source: National Housing Conference 2019 Annual Symposium: Solutions for Housing Communications, June 6, 2019

May 24, 2019

Homes For All Research Findings

5

#### Housing is a social determinant of health.

- Most Americans spend about 90 percent of their time indoors, and an estimated two-thirds of that time is spent in the home.
- Good health depends on having homes that are safe and free from physical hazards.
- Social, physical and economic characteristics of neighborhoods have been increasingly shown to affect short- and long-term health quality and longevity.



Source: https://www.rwjf.org/en/library/research/2011/05/housing-and-health.htm

y 24, 2019 Homes For All Research Findings

### Health system and corporate investments in workforce and affordable housing are growing.

"The term 'workforce housing' has become somewhat of an industry buzzword. We are seeing an increasing number of funds raising capital to pursue opportunities in this workforce housing space."

- Peter Rogers, Chicago-based senior investment consultant, Willis Towers Watson PLC.

- Experts expect demand for an additional 4.5 million new apartments in the U.S. by 2030.
- Urban Land Institute defines workforce housing as housing for people who earn 60% to 120% of area median income.
- Baby boomers are selling homes and millennials are delaying purchases of their first homes because they are struggling with massive student loan debt.
- Overall, people are living in apartments longer, and workforce housing is designed for individuals who can't afford higher-priced newly built downtown apartments.
- Most workforce/affordable housing is in the inner ring of suburbs on the outskirts of cities and close to retail and schools.

 $\textbf{Source:} \\ \underline{\text{https://www.pionline.com/article/20171002/PRINT/171009979/workforce-housing-catches-eye-of-managers-investors} \\ \underline{\text{Nonce:}} \\ \underline{\text{https://www.pionline.com/article/20171002/PRINT/171009979/workforce-housing-catches-eye-of-managers-investors} \\ \underline{\text{https://www.pionline.com/article/20171002/PRINT/171009979/workforce-housing-catches-eye-of-managers-investors-i$ 

May 24, 201

Homes For All Research Findings

59

### Health system and corporate investments in workforce and affordable housing are growing.

- Founder and CEO Tawan Davis' firm Steinbridge is responding to the need for affordable housing by investing up to \$425 million across various markets for the acquisition and refurbishment of singlefamily and small multifamily residences.
- The firm is investing \$50 million to acquire upward
  of 500 properties in sections of Philadelphia where
  people are being displaced due to gentrification,
  such as Lower Strawberry Mansion, Mantua,
  University West, Newbold, Gray's Ferry, Olde
  Kensington and Port Richmond.
- Steinbridge launched the program in Philadelphia with the purchase of about 60 houses. The homes will be renovated and rented out to working-class families for about \$1,000 to \$1,500 a month.
- "Instead of going into high-end neighborhoods, we are focusing on the neighborhoods that are experiencing dislocation — where there is a real need to build a bridge to transition," Davis said.



 $\textbf{Source:} \ \underline{\text{https://www.phillytrib.com/news/real-estate-investor-aims-to-develop-homes-for-working-class/article\_o1o56dcf-934o-5f8c-b84f-5bfc26962e39.html} \\ \textbf{Source:} \ \underline{\text{https://www.phillytrib.com/news/real-estate-investor-aims-to-develop-ho$ 

May 24, 2019

Homes For All Research Findings

### Health system and corporate investments in workforce and affordable housing are growing.



- "Montgomery Park Senior Housing is leveraging local and county support to attract significant federal investment in the form of Low Income Housing Tax Credits (LIHTC) to raise over \$12.3 million of equity towards the total development cost of \$14.7 million," says Brett Altman, a Principal of the Altman Group of Companies.
- "This public/private partnership will create housing and job opportunities for local Norristown residents and redevelop an otherwise underutilized site in a neighborhood that is poised for positive growth. We at Elon and the Altman Group are proud to be part of this process," adds Altman.
- "We are delighted that this project to develop affordable senior housing in Norristown is now underway," says Beth Duffy, Chief Operating Officer for Einstein Medical Center Montgomery.
- "Einstein remains committed to offering high-quality, easily accessible healthcare services to this community and will continue to provide primary care, physical medicine and rehabilitation and other services in the Nicholas and Athena Karabots Medical Building which is across the street from the new development," says Beth Duffy, Chief Operating Officer for Einstein Medical Center Montgomery.

Source: https://montco.today/2018/01/applications-now-accepted-montgomery-park-elderly-communi

May 24, 2019 Homes For All Research Findings

6:

# Advancing social equity is becoming an essential component of affordable housing strategy and practice.

- Extend affordability term for expiring subsidized housing
- Zone for affordable multifamily housing near transit hubs
- Dedicate public land to housing affordability
- Enact strong tenant protections and move housing off-market (land trusts, nonprofit ownership)
- Condition state/ federal infrastructure investment on increasing housing affordability
- Support National Housing Trust Fund, cap & trade, acquisition funds

Source: https://www.policylink.org/resources-tools/healthy-communities-of-opportunity

May 24, 2019 Homes For All Research Findings







Formal public-private partnerships are a promising way to raise local visibility, funding and public support for affordable housing.



- Established through a resolution by the County Board of Supervisors, Home for All is a countywide collaborative effort with a wide range of community partners working to build support and inspire action for a variety of housing options:
  - Toolkits for Municipalities, Developers and Advocates
  - Community Engagement Pilots
  - Professional Learning Network
  - Transportation Impact Analyses & Transit-Oriented Case Studies
  - Web & Social Media Communications

Source: https://homeforallsmc.org

May 24, 2019

Homes For All Research Findings

63

# Formal public-private partnerships are a promising way to raise local visibility, funding and public support for affordable housing.

- Housing Endowment and Regional Trust (HEART of San Mateo County) is a joint powers authority (JPA) and public/private partnership among San Mateo County, the cities, and business, nonprofit, education and labor groups to create more opportunities for affordable housing in the County.
- HEART finances the construction, rehabilitation, and purchase of homes for middle- and low-income households, through the following financing types:
  - Short-term predevelopment or construction loans to finance multifamily housing
  - Long-term loans for affordable rental housing
  - · Homebuyer assistance loans
- To date, HEART has received over \$14 million in funding gifts and pledges, and invested \$12.4 million to fund over 950 affordable homes.

The Houseng Endowment and Regional Trust

HEART of San Mateo County

The HEART increases the maximum borne price and income caps for the First-Time Homebuyer Program

The Homebuyer Program

Oppositors

The HEART Refeases RFP for the First-Time Homebuyer Program

HEART Refeases RFP for the First-Time Homebuyer Program

HEART Refeases RFP for the First-Time Homebuyer Program

The HEART Refeases RFP for the First-Time Homebuyer Program

HEART Refeases RFP for the First-Time Homebuyer Program

The HEART Refeases RFP for the First-Time Homebuyer Program

The HEART Refeases RFP for the First-Time Homebuyer Program

The HEART Refeases RFP for the First-Time Homebuyer Program

The HEART Refeases RFP for the First-Time Homebuyer Program

The HEART Refeases RFP for the First-Time Homebuyer Program

The HEART Refeases RFP for the First-Time Homebuyer Program

The HEART Refeases RFP for the First-Time Homebuyer Program

The HEART Refeases RFP for the First-Time Homebuyer Program

The HEART Refeases RFP for the First-Time Homebuyer Program

The HEART Refeases RFP for the First-Time Homebuyer Program

The HEART Refeases RFP for the First-Time Homebuyer Program

The HEART Refeases RFP for the First-Time Homebuyer Program

The HEART Refeases RFP for the First-Time Homebuyer Program

The HEART Refeases RFP for the First-Time Homebuyer Program

The HEART Refeases RFP for the First-Time Homebuyer Program

The HEART Refeases RFP for the First-Time Homebuyer Program

The HEART Refeases RFP for the First-Time Homebuyer Program

The HEART Refeases RFP for the First-Time Homebuyer Program

The HEART Refeases RFP for the First-Time Homebuyer Program

The HEART Refeases RFP for the First-Time Homebuyer Program

The HEART Refeases RFP for the First-Time Homebuyer Program

The HEART Refeases RFP for the First-Time Homebuyer Program

The HEART Refeases RFP for the First-Time Homebuyer Program

The HEART Refeases RFP for the First-Time Homebuyer Pro

Source: https://www.heartofsmc.org/

May 24, 2019

Homes For All Research Findings



#### Four Elements of a Local Housing Strategy

A local housing strategy is a formal strategy, usually documented in a written plan that comprehensively outlines how cities, towns, and counties will advance their housing policy objectives and includes all four of the following elements:

- A clear set of housing policy objectives
- A comprehensive approach to meeting these objectives using the full array of resources available to local agencies in the community
- 3. A timeline for implementation
- A process for periodically assessing progress and publicly sharing results to ensure transparency and accountability

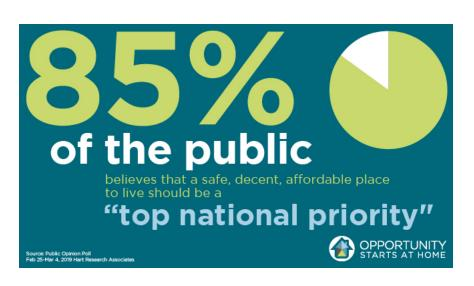
A local housing strategy is NOT the same as:

- The Consolidated Plan required by HUD, which in most communities focuses primarily on how the jurisdiction will spend federal block grants.
- The Comprehensive Plan required by state law, which generally focuses primarily on a community's land use policies.



Source: https://www.localhousingsolutions.org

May 24, 2019 Homes For All Research Findings



Source: https://www.opportunityhome.org/resources/2019pollinfographics/

May 24, 2019 Homes For All Research Findings

## Appendix K:

## Montgomery County Affordable Housing Strategic Plan Staff Advisory Board Meeting Agenda 12.04.19

### Montgomery County Homes for All Strategic Plan Advisory Board Meeting

December 4, 2019 I 10:30 AM - 12:00 PM

One Montgomery Plaza Montgomery Room, 2nd Floor 425 Swede Street, Norristown, PA 19401

#### **Agenda**

- I. Welcome and Introductions
- II. Project Updates
  - A. Summary of National Housing Trends and Housing Affordability in Montgomery County
  - B. Additional Homes for All Planning Research
  - C. Key Recommendation: Homes for All Coalition
  - D. 2020 Project Timeline
- III. Advisory Board Thoughts and Reflections
- IV. Adjourn

## Appendix L: Montgomery County Homes For All Planning Project Update 2019 12.03.19



### Montgomery County Homes For All Project Overview



Homes For All is a two-year, multisector planning project whose purpose is to identify, evaluate and recommend public, private and social sector strategies to ensure that everyone who lives, works, learns and invests in Montgomery County, Pennsylvania has the opportunity to live in an affordable home and a thriving community.

Desember / cose

ember 4, 2019 Homes For All Project Update

### Homes For All Advisory Board

Jody Holton, Montgomery County Planning Commission, Co-Chair David Zellers, Jr., Montgomery County Commerce Department, Co-Chair Bill Brown, Advanced Living Communities
Pastor Ed Crenshaw, Victory Church
Rochelle Culbreath, SEPTA
Mark Deitcher, Mission First Housing Group
Rob Henry, Greater Valley Forge Transportation Management Association
Emma Hertz, HealthSpark Foundation
Joel Johnson, Montgomery County Housing Authority
Crandall Jones, Borough of Norristown
Justin Keller, Borough of Pottstown
Carissa Koll-Hazelton, Lower Merion Township

Marianne Lynch, Habitat for Humanity Montgomery and Delaware Counties
Judy Memberg, Genesis Housing

Terence McMullen, Montgomery County Office of Housing and Community Development, Department of Health and Human Services

Eric Naftulin, Federation Housing

David Ohman, Univest

Ouida Simpson, Dwyer Dobbs Healthcare Solutions

Shelly White, Santander Bank

Research Team

Jason Alexander, Capacity for Change LLC

Scott France, Montgomery County Planning Commission
Anne Leavitt-Gruberger, Montgomery County Planning
Commission

Kathy Packowski, Triad Associates

Gerard Pescatore, Montgomery County Office of Housing & Community Development

Jade Utz, Montgomery County Commerce Department Irene Woodward, Triad Associates

December 4, 2019

Homes For All Project Update

- -

## **National Housing Trends**

- 1. The affordable housing crisis is getting worse.
- 2. Changing public attitudes about the phrase "affordable housing" requires a strategic communications campaign.
- 3. Housing is a social determinant of health.
- 4. Health system and corporate investments in workforce and affordable housing are growing.
- 5. Advancing social equity is becoming an essential component of affordable housing strategy and practice.
- 6. Formal public-private partnerships are a promising way to raise local visibility, funding and public support for affordable housing.

December 4, 2019

Homes For All Project Update

### Housing Affordability in Montgomery County

Affordable homes are increasingly out of reach for Montgomery County residents of all income levels and backgrounds:

- Nearly 50% of renters are rent burdened, paying over 30% of their monthly income on housing costs, often at the expense of their health.
- An increasing number of seniors cannot afford to age in place.
- People who work (or could work) in Montgomery County cannot afford to live here, making
  it harder for employers to recruit and retain talent to help grow their businesses and the local
  economy.
- Vulnerable residents, including low-income families with children, recent immigrants and people with disabilities, are often on the brink of eviction and facing the threat of homelessness.
- Housing instability negatively impacts the academic performance of K 12 and college students, affecting their future career opportunities.
- Aging housing stock, development costs, and zoning codes make it hard for developers to build and renovate affordable homes in new and emerging housing markets countywide.
- People of color and low-income people often experience discriminatory housing practices.

December 4, 2019

Homes For All Project Update

## Additional Research: Montgomery County Housing and Municipal Zoning Trends

There is no one size fits all approach to solving this at a local level:

- Municipal staff struggle with how to balance the desires of their elected officials (who want to attract more residents, especially families) with what the market provides
- Some that were interviewed mentioned that outside investors who come into hot real estate markets make it difficult for locals to find a home to purchase
- Some municipalities have mentioned other ramifications more students qualifying for free or reduced cost lunches at area schools, for example
- Municipalities that are largely built-out don't have the flexibility to start over with their zoning, and the targeted approaches of things like accessory dwelling units don't work with the housing stock they already have

December 4, 2019

Homes For All Project Update

## Additional Research: How Are Other Counties Addressing Housing Affordability

The Philadelphia Region continues to struggle with how to deal with housing affordability at a higher level:

- Chester County has a new A+ Homes Initiative
- Philadelphia released its <u>short</u> Housing Action Plan about a year ago (because, as the city's director of planning and development has stated, the city has plenty of plans and this is meant as an outline of action)
- Delaware County is wrapping up the Housing Plan element of its comprehensive plan



December 4, 2019 Homes For All Project Update

## Additional Research: Federal, State and Local Public Policy and Funding Trends

Federal and Local Funding Trends

	CDBG		HOME		AHTF	
2015	\$	2,943,517	\$	883,136	\$	2,764,383
2016	\$	2,939,635	\$	929.959	\$	3,064,888
2017	\$	2,954,489	\$	936,115	\$	2,920,009
2018	\$	3,267,341	\$	1,329,959	\$	1,305,010
2019	\$	3,223,314	\$	1,241,745	\$	993,606*

\*Through 09/30/19

• CDBG change 2015-2019: +9.5%

• HOME change 2015-2019: +40.5%

AHTF change: -53%

December 4, 2019

Other Potential Sources: National Housing Trust Fund, State Housing Trust Fund

Homes For All Project Update

### Additional Research: Philanthropy Insights

- There is increasing recognition that cross-sector coalitions are the key to solving complex social problems.
- We all know about the affordable housing problem how is the coalition going to provide different solutions?
- Clearly and succinctly demonstrate that this partnership has already done the leg work; not asking philanthropy to fund research or planning.
- Describe the purpose of the coalition clearly and define the possible roles that philanthropic foundations can play as a coalition partner – convener, thought leader, connector, funder, etc.
- Define the policy levels that need to be pulled at the local level and demonstrate that municipal leaders who can pull them are at the table.
- Take the angle that people should be able to live near their work and that their employers should be part of the solution – it's not just philanthropy's role to subsidize housing, transportation and child care issues due to high rents and low wages.

December 4, 2019 Homes For All Project Update

## In Development: A Municipal Affordability Assessment Tool

Example of a GIS Dashboard (for Housing Construction):

https://montcopa.maps.arcgis.com/apps/opsdashboard/index.html#/cb4509a1934c4fa3bd4c3c9c1e040193

Deliver facts on housing and affordability assessment based on municipal geographies, so that local governments can see where they stand and how they compare. Then provide direction for different ways to address their situation.

#### Potential Data Points:

- Housing Prices, by Type, and by County Rank
- Median Rent
- Owner vs. Renter Occupied Percentages
- Housing Age
- Affordability Index Ten Year History with County Comparison
- Percent of Housing Affordable to Low, Moderate, and Median Income Households

December 4, 2019 Homes For All Project Update

## Homes for All Issue Sheet – Why Municipalities Should Be Concerned



A summary sheet that ties together some of the data findings

- More choices are needed for households at all income levels
- Geography of affordability is changing
- Generational changes could lead to market uncertainty
- County's demographics and household composition are shifting
- More people pay a larger share of their income for housing
- Pockets of poverty exist throughout the county

December 4, 2019 Homes For All Project Update

## Key Recommendation: Homes for All Coalition

- Diverse, multi-sector partnership inclusive of community voices and people with lived experience
- Unified messaging and communications strategy about local affordable housing challenges and opportunities
- Public awareness and advocacy campaigns
- Toolkits and learning opportunities for municipal leaders, housing developers and the private sector (business and philanthropy)
- Mechanisms for increasing, leveraging and coordinating public and private funding sources
- Networking events to build momentum, foster deeper relationships and develop mutual trust and understanding

December 4, 2019

Homes For All Project Update

## 2020 Project Timeline

**Winter 2020:** Research Best Practices for Local Affordable Housing Coalition Structures and Activities

**Spring 2020:** Develop a Final Homes for All Recommendation Report to Present to the Board of Commissioners

December 4, 2019 Homes For All Project Update

# Advisory Board Thoughts and Reflections

December 4, 2019

Homes For All Project Update

### Appendix M: Additional Resources

#### Housing Affordability Work from Montgomery County

#### **Workforce Housing Series**

https://www.montcopa.org/1035/Workforce-Housing

#### Housing Affordability Work from other Jurisdictions and Organizations

Building Homes – County Funding for Affordable Housing
Housing Connections – Promoting Affordability Through Community Engagement
NACo Counties Future Lab – <a href="http://www.naco.org/AffordableHousingToolkit">http://www.naco.org/AffordableHousingToolkit</a>

#### Communitywide Housing Strategic Plan

Fairfax County, Virginia

#### Housing for Equity: An Action Plan for Philadelphia

City of Philadelphia

#### Housing Opportunity for All: Comprehensive Housing Strategy

Prince George's County, Maryland

#### Home For All - Community Engagement Resource Manual

San Mateo County

#### Successful Public/Private Partnerships: From Principles to Practices

Edited by Stephen B. Friedman, Urban Land Institute

#### <u>The Potential for Public-Private Partnerships – Philanthropic Leaders Considering</u> Housing as a Platform

By Rebecca R. Riley and M. Katherine Kraft, December 2010

## Housing as a Health Care Investment: Affordable Housing Supports Children's Health (March 2016)

By Megan Sandel, MD, MPH, et al.

#### Opportunity Starts at Home - Economic Productivity Advocates are Housing

Advocates (Summary), Housing Affordability Challenges (Summary) <a href="https://www.opportunityhome.org">www.opportunityhome.org</a>

#### The Role of Affordable Housing in Creating Jobs and Stimulating Local Economic Development: A Review of the Literature

– January 2011

By Keith Wardrip, Laura Williams, and Suzanne Hague Center for Housing Policy

## A Place to Call Home: The Case for Increased Federal Investments in Affordable Housing

Campaign for Housing and Community Development Funding <a href="http://nlihc.org/partners/chcdf">http://nlihc.org/partners/chcdf</a>

#### Local Newspaper Articles

"Want more affordable housing in Philadelphia? Try these five strategies"

- posted November 30, 2017

## "Affordable-housing developers struggle to stay one step ahead of gentrification in Philadelphia"

posted September 20, 2018Inga Saffron on philly.com

"Officials to examine ways to make housing more affordable in Chester County"

posted November 23, 2018Fran Maye on dailylocal.com

#### Other

"Homelessness Rises Faster Where Rent Exceeds a Third of Income"

- posted December 11, 2018

By Chris Glynn and Alexander Casey on Zillow.com

"School Districts Finding Creative Ways to House Teachers"

- posted January 14, 2019

By Matthew Rothstein on Bisnow.com

"The State of Rental and Owner-Occupied Housing in King of Prussia" King of Prussia District – June 2020

Employer Assisted Housing Resource Guide: A Primer for Employers and Community Leaders

Greater Minnesota Housing Fund

#### Spatial Mismatch: When Workers Can't Get to Jobs in the Suburbs

- posted March 4, 2020

By Earlene K.P. Dowell on Census.gov

#### New Jersey Earmarks \$60 Million for Affordable Housing Initiatives

– posted February 21, 2020

By Linda Moss on CoStar News









Montgomery County Planning Commission PO Box 3II • Norristown, PA 19404-03II











